

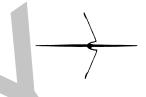
Race 1a: 08:00 AM Womens Varsity 1x Flight 1



Place	Lane	Organization		Net Time	%	Raw	Handicap	Split	Pts
1st	5	Amadeusz Rowing Academy (J. Vas	cotto)	06:31.00		06:31.00			
2nd	2	Long Island RC (M. Prince)		06:40.16	2.3%	06:40.16		00:00:09.16	
3rd	4	Long Island RC (A. wall)		06:42.82	3.0%	06:42.82		00:00:11.82	
4th	3	Amadeusz Rowing Academy (E. Mu	lhall)	07:09.83	9.9%	07:09.83		00:00:38.83	
5th	7	Our Lady of Mercy (M. Karen)		07:25.27	13.9%	07:25.27		00:00:54.27	
6th	6	Sagamore RA		07:33.29	15.9%	07:33.29		00:01:02.29	
1250 		1300 1350	1400 	145	0	1500			
1					06:31	1.00 ← A	madeusz Row	ing Academy	
2				06:40.16	; +	Lo	ong Island Rov	ving Club, Inc.	
3				06:42.82	_	L	ong Island Rov	ving Club, Inc.	
4		07:09.83				Α	madeusz Row	ing Academy	
5		07:25.27 +				0	our Lady of Me	rcy Academy (OLMA
6	07:33	.29 +				s	agamore Rowi	ng Association	า



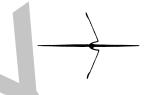
Race 1b: 08:06 AM Womens Varsity 1x Flight 2



Place	Lane		Organizati	on	Net Time	%	Raw	Handicap	Split	Pts
1st	4	Amadeusz Rowi	ng Academy	(G. Goodyear)	06:12.00		06:12.00			
2nd	6	ACRA			06:21.90	2.7%	06:21.90		00:00:09.90	
3rd	2	East End (N. Or	tiz-Langleber	n)	06:32.30	5.5%	06:32.30		00:00:20.30	
4th	5	Oyster Bay			06:52.78	11.0%	06:52.78		00:00:40.78	
5th	3	North Jersey			07:18.32	17.8%	07:18.32		00:01:06.32	
1250 L)	1300	1350 L	1400	1450	1	500			
1					0	06:12.00	Amadeus	z Rowing Acade	emy	
2					06:21.90		Advanced	d Community Ro	owing Associatio	on INC.
3				06:32.30			East End	Rowing Institute	e, LTD.	
4		06:	52.78 +				Oyster Ba	y High School		
5	+	07:18.32					North Jers	sey Rowing		



Race 2a: 08:12 AM Mens Varsity 1x Flight 1

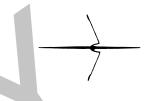


Place	Lane	Organization	Net Time	%	Raw	Handicap	Split	Pts
1st	5	Amadeusz Rowing Academy (J. Poll)	05:47.00		05:47.00			
2nd	1	Long Island RC (A. Fernandez)	05:57.39	3.0%	05:57.39		00:00:10.39	
3rd	3	Amadeusz Rowing Academy (A. Zimny)	06:03.79	4.8%	06:03.79		00:00:16.79	
4th	8	Pelham CRA (R. Tupper)	06:11.90	7.2%	06:11.90		00:00:24.90	
5th	2	ACRA	06:12.57	7.4%	06:12.57		00:00:25.57	
6th	4	Sagamore RA	06:43.93	16.4%	06:43.93		00:00:56.93	
7th	7	Noank (R. Krupansky)	06:49.08	17.9%	06:49.08		00:01:02.08	
8th	6	Syosset Rowing Club (M. RANERI)	06:55.09	19.6%	06:55.09		00:01:08.09	

Place La	ine	Organization		Net Time	%	Raw	Handicap	Split	Pts
1200	1260	1320	1380	1440	15	00			
1		ll_		05	5:47.00	ı Amadeu	sz Rowing Acaden	ny	
2				05:57.39 +		Long Isla	and Rowing Club, I	nc.	
3			06:03	.79 🛨		Amadeu	sz Rowing Acaden	ny	
4			06:11.90 +			Pelham	Community Rowing	g Associatio	n
5			06:12.57 🛨			Advance	d Community Row	ing Associa	tion INC.
6	06:43.93 +					Sagamo	re Rowing Associa	tion	
7	06:49.08 +					Noank R	owing Club		
8 0)6:55.09 +					Syosset	Rowing Club		



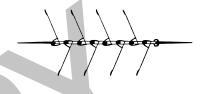
Race 2b: 08:18 AM Mens Varsity 1x Flight 2



Place	Lane		Organizati	on		Net Time	%	Raw	Handicap	Split	Pts
1st	6	Amadeusz Rowi	ng Academy	(A. Friedlander)		05:56.81		05:56.81			
2nd	4	Amadeusz Rowi	madeusz Rowing Academy (B. Annunziato)					05:59.50		00:00:02.69	
3rd	1	Navesink River F	Rowing (T. Jo	hnston)		06:08.34	3.2%	06:08.34		00:00:11.53	
4th	3	City Island (B. G	Goodman)			06:10.67	3.9%	06:10.67		00:00:13.86	
5th	5	Cold Spring Harl		06:15.91	5.4%	06:15.91		00:00:19.10			
6th	2	Sagamore RA	·					06:32.04		00:00:35.23	
1350 		1380 	1410	1440	1470 		500 				
1						05:56.81 🔫	Amade	usz Rowing Acade	emy		
2					05:59.5	0 -	Amade	usz Rowing Acade	emy		
3				06:08.34 —			Navesii	nk River Rowing			
4			06:10	67			City Isla	and Rowing			
5			06:15.91 —				Cold Sp	oring Harbor HS/C	old Spring Harbo	r Rowing Associat	tion, Inc.
6		06:32.04					Sagam	ore Rowing Assoc	iation		



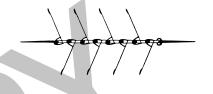
Race 3a: 08:24 AM Womens Middle School 8+ Flight



Place Lane		Organization		Net Time	%	Raw	Handicap	Split	Pts
4	Great River			00:00.00					
5	RNY - Queens			Scratch					
	1	450 L ,	1460 	1470		1480 	1490	ı	15C



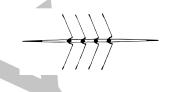
Race 4a: 08:30 AM Mens Middle School 8+ Flight



Place Lane		Organization		Net Time	%	Raw	Handicap	Split	Pts
4	Sagamore RA			Disqualified					
5	RNY - Manhattan			Disqualified					
		1450 L	1460 	1470		1480 	1490 	ı	15C I



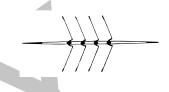
Race 5a: 10:48 AM Womens Middle School 4x Flight



Place	Lane		Organiz	ation			Net Time	%	Raw	Handicap	Split	Pts
1st	4	City Island (G. Bu	ussey)				06:14.00		06:14.00			
2nd	3	Sagamore RA					06:57.12	11.5%	06:57.12		00:00:43.12	
3rd	2	Long Island RC					07:21.71	18.1%	07:21.71		00:01:07.71	
1250 L)	1300 . l	1	1350 	ı	1400 		1450	15	500 J		
1								06	:14.00	City Island F	Rowing	
2		06:57	7.12 ******	_						Sagamore F	Rowing Asso	ciation
3		- 07:21.71									Rowing Club	o, Inc.



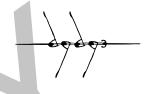
Race 6a: 10:54 AM Mens Middle School 4x Flight



Place	Lane		Organization		Net Time	%	Raw	Handicap	Split	Pts
1st	5	New Canaan Crew	(T. Tucci)		06:09.00		06:09.00			
2nd	4	Sagamore RA B			07:01.78	14.3%	07:01.78		00:00:52.78	
3rd	6	Long Island RC (J.	. Lanzilotta)		08:20.17	35.5%	08:20.17		00:02:11.17	
4th	3	Sagamore RA C			09:29.65	54.4%	09:29.65		00:03:20.65	
5th	2	Sagamore RA A			09:49.04	59.6%	09:49.04		00:03:40.04	
900 L)	1020 . l	1140 . l	1260		1380 	150	00		
1						0	6:09.00 ****	New Canaan	High School	Crew
2				07:01.78	(111-			Sagamore R	owing Associa	ition B
3		08:20.1	7 -***					Long Island F	Rowing Club, I	nc.
4		₩ 09:29.65						Sagamore R	owing Associa	ition C
5	-+++-	09:49.04						Sagamore R	owing Associa	ition A



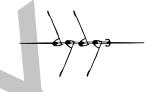
Race 7a: 01:24 PM Womens Middle School 4+ Flight



Place I	Lane	Organization	Net '	Time %	Raw	Handicap	Split	Pts
1st	4	Sagamore RA	07:1	5.00	07:15.00			
	5	Cold Spring Harbor		Not ish				
		1450 1460 L L	1470	1480 	1490	1500		
		1		07:15.00	<u> </u>	Sagamo	re Rowing As	sociation



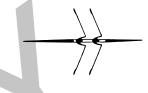
Race 8a: 01:30 PM Mens Middle School 4+ Flight



Place Lane	•	Organization		Net Time	%	Raw	Handicap	Split	Pts
1st 5	Great River			06:54.00		06:54.00			
2nd 4	Sagamore RA			07:09.21	3.7%	07:09.21	(00:00:15.21	
1400	1420 . l	1440 . l	1460 . l		1480 	15	500		
1					3.0 1.00		Olout Hivol	Rowing	
2	07:0	9.21					Sagamore R	Rowing Asso	ciation



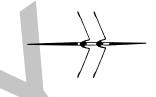
Race 9a: 04:00 PM Womens Middle School 2x Flight



Place	Lane		Organization		Net Time	%	Raw	Handicap	Split	Pts
1st	3	City Island			07:20.21		07:20.21			
2nd	2	Sagamore RA			07:23.10	0.7%	07:23.10		00:00:02.89	
1450 L)	1460	1470	1480 . l	1 ~	1490 	15	500		
1					07:20.	.21 —		- City Island F	Rowing	
2				07:23.10				Sagamore F	Rowing Asso	ciation



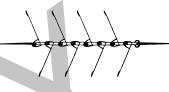
Race 10a: 04:06 PM Mens Middle School 2x Flight



Place I	Lane	C	Organization			Net Time	%	Raw	Handicap	Split	Pts
1st	4	Sagamore RA				07:12.03		07:12.03			
2nd	3	Long Island RC (J.	Lanzilotta)			07:41.83	6.9%	07:41.83	(00:00:29.80	
	5	Amadeusz Rowing	Academy (s. ev	/ans)		Did Not Finish					
1350 I)	1380	1410 . I	ı	1440 I		1470	15	500 I		
1				•			07:	12.03	Sagamore R	owing Asso	ciation
2		07:41.83 -	- { { }						Long Island	Rowing Clul	b, Inc.







Place	Lane	Or	ganization		Net Time	%	Raw	Handicap	Split	Pts
1st	2	Manhasset High Scho	ool (E. Gillis)		05:39.00		05:39.00			
2nd	4	St. Anthony's A			06:05.30	7.8%	06:05.30		00:00:26.30	
3rd	3	Nutley (G. Lentini)			06:23.40	13.1%	06:23.40		00:00:44.40	
4th	5	Our Lady of Mercy (N	Л. Karen)		06:36.96	17.1%	06:36.96		00:00:57.96	
1250 		1300 . L .	1350 	1400 	145	50	1500			
1						05:39.00	Ma	anhasset High	School	
2			06:05.30	Leberty			St	. Anthony's Hi	gh School Cre	w A
3		06:23.40					Nι	utley High Sch	ool Crew	
4	- III	06:36.96					Οι	ur Lady of Mer	cy Academy (OLMA

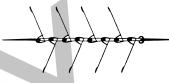




Race 11b: 08:42 AM Womens Varsity 8+ (SEMIS) FINALS AT THE END OF THE DAY

Place	Lane	Orț	ganization		Net Time	%	Raw	Handicap	Split	Pts
1st	5	City Island (R. White)			05:44.00		05:44.00			
2nd	4	Port Rowing			05:48.48	1.3%	05:48.48		00:00:04.48	
3rd	2	Bay Shore (K. Corsin	i)		06:02.94	5.5%	06:02.94		00:00:18.94	
4th	3	St. Anthony's B			06:20.86	10.7%	06:20.86		00:00:36.86	
1300 L_		1340	1380 	1420 	14	460	1500			
1						05:44.00	- Left for	City Island Rov	wing	
2					05:48.48	- Leftfile	>	Friends of Port	Rowing	
3			06:02.94	- Lebelship				Bay Shore Hig	h School	
4	0	6:20.86 - Little						St. Anthony's H	High School C	rew B





Race 12a: 08:48 AM Mens Varsity 8+ (SEMIS) FINALS AT THE END OF THE DAY

Place	Lane	Organiza	tion	Net Time	%	Raw	Handicap	Split	Pts
1st	3	Pelham CRA (W. Morrissy)		05:00.00		05:00.00			
2nd	4	Mountain Lakes A		05:15.59	5.2%	05:15.59		00:00:15.59	
3rd	2	Nutley (J. Fett)		05:26.84	8.9%	05:26.84		00:00:26.84	
4th	6	RNY - Manhattan (R. Panta	leon)	05:40.80	13.6%	05:40.80		00:00:40.80	
5th	5	Horace Mann (A. Culbert)		05:49.00	16.3%	05:49.00		00:00:49.00	
1250 L 1)	1300 135 	0 1400	1450	5:00.00	1500	ıam Communit	y Rowing Asso	ciation
2			05:15.59	14 1			ntain Lakes Ro	,	
3		05:26.84	-tukphph			Nutle	ey High Schoo	l Crew	
4		05:40.80				Row	New York - M	anhattan	
5		Life 05:49.00				Hora	ace Mann Scho	ool	



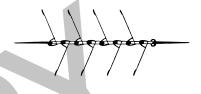




Place	Lane	Org	anization		Net Time	%	Raw	Handicap	Split	Pts
1st	3	Mountain Lakes B			05:00.00		05:00.00			
2nd	2	Bay Shore (E. Meyn)			05:06.35	2.1%	05:06.35		00:00:06.35	
3rd	5	Manhasset High School	ol		05:07.38	2.5%	05:07.38		00:00:07.38	
4th	6	Iona Prep (A. Calvi)			05:33.04	11.0%	05:33.04		00:00:33.04	
5th	4	St. Anthony's			05:37.02	12.3%	05:37.02		00:00:37.02	
1300 		1340	1380 	1420		1460 	150	00		
1						05:00.00) - Little	Mountain La	kes Rowing C	lub B
2				0	5:06.35	A FEEL		Bay Shore F	ligh School	
3				05:0	07.38			Manhasset I	High School	
4	05:	33.04						Iona Prepara	atory School	
5	_	1111 05:37.02						St. Anthony'	s High School	Crew



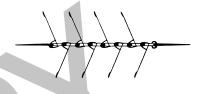
Race 13a: 09:00 AM Womens Novice 8+ Flight 1



Place I	Lane		Organization		Net Time	%	Raw	Handicap	Split	Pts
1st	5	Mountain Lakes B			05:48.00		05:48.00			
2nd	2	Pelham CRA A (D.	. Walters)		06:25.44	10.8%	06:25.44		00:00:37.44	
3rd	1	Manhasset High So	chool B		06:52.48	18.5%	06:52.48		00:01:04.48	
4th	3	RNY - Queens			06:59.79	20.6%	06:59.79		00:01:11.79	
5th	6	Great River			07:35.32	30.8%	07:35.32		00:01:47.32	
6th	4	Riverdale			07:45.17	33.7%	07:45.17		00:01:57.17	
7th	7	Huntington B			08:34.60	47.9%	08:34.60		00:02:46.60	
950 L		1060	1170 	1280	1390 		1500 			
1						.05:48.00	Mount	ain Lakes Row	ing Club B	
2				06:25.44			Pelhar	m Community	Rowing Associa	ation A
3			06:52.	48			Manha	asset High Sch	iool B	
4			06:59.79	-tiliti			Row N	lew York - Que	eens	
5		07:35.32	- Interfer				Great	River Rowing		
6		07:45.17					Riverd	lale Country So	chool	
7		08:34.60					Huntin	igton High Sch	ool B	



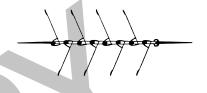
Race 13b: 09:06 AM Womens Novice 8+ Flight 2



Place	Lane		Organization		Net Time	%	Raw	Handicap	Split	Pts
1st	3	Manhasset High S	chool A		06:03.00		06:03.00			
2nd	4	Nutley (E. Veltre)			06:49.93	12.9%	06:49.93		00:00:46.93	
3rd	1	Port Rowing			07:01.46	16.1%	07:01.46		00:00:58.46	
4th	2	Our Lady of Mercy	(K. Giglio)		07:11.08	18.8%	07:11.08		00:01:08.08	
5th	6	Hewitt (M. Curtis-	Hardy)		07:39.35	26.5%	07:39.35		00:01:36.35	
	5	Mountain Lakes A			Did Not Finish					
1150 I		1220	1290 	1360	143	0	1500 I			
1				1		06:03.	00 - 11111 M	lanhasset High	School A	
2			06:49.93				N	utley High Sch	ool Crew	
3		07:01	.46 - Interior				F	riends of Port I	Rowing	
4		07:11.08	4				0	our Lady of Me	rcy Academy (OLMA
5	Lylylyl	07:39.35		,			T	he Hewitt Scho	ool	



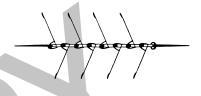
Race 13c: 09:12 AM Womens Novice 8+ Flight 3



Place L	.ane		Organi	zation			Net Time	%	Raw	Handicap	Split	Pts
1st	7	Bay Shore (D	. Diaz)				06:50.00		06:50.00			
2nd	3	Cold Spring Ha	arbor (M. H	ubner)			07:02.75	3.1%	07:02.75		00:00:12.75	
3rd	4	Syosset Rowin	ng Club (D.	Chadha)			07:22.93	8.0%	07:22.93		00:00:32.93	
4th	5	Huntington A					07:36.34	11.3%	07:36.34		00:00:46.34	
5th	6	Pelham CRA E	3 (J. McCor	mick)			07:37.95	11.7%	07:37.95		00:00:47.95	
1300 I		1340	1380 I	1420	1	1460 I	1	500				
1						06:5	0.00	Bay Shore	e High School			
2				07:02.7	5			Cold Sprir	ng Harbor HS/C	old Spring Harbo	r Rowing Associat	ion, Inc.
3		07:22.9)3 - [[[[]]]					Syosset R	Rowing Club			
4 0	7:36.	36.34 - Lebelet						Huntingto	n High School A	\		
5 07:	37.95	- Lephpleplep						Pelham C	ommunity Rowi	ng Association B		




Race 14a: 09:18 AM Mens Novice 8+ Flight 1




Place	Lane		Organization		Net Time	%	Raw	Handicap	Split	Pts
1st	2	Sagamore RA			05:49.02		05:49.02			
2nd	4	RNY - Manhattan	(V. Parker)		05:54.01	1.4%	05:54.01		00:00:04.99	
3rd	3	St. Anthony's			06:04.56	4.5%	06:04.56		00:00:15.54	
4th	5	Great River			06:43.46	15.6%	06:43.46		00:00:54.44	
5th	1	Riverdale			06:49.02	17.2%	06:49.02		00:01:00.00	
1250 I)	1300	1350	1400		1450 I	15	00 I		
1						05:49.	02	Sagamore F	Rowing Associ	ation
2					05:5	4.01 - I	Lphp-	Row New Y	ork - Manhatta	an
3				06:04.56				St. Anthony	's High School	Crew
4 00	6:43.4	6 - 11-11-1						Great River	Rowing	
5	-Lyly	06:49.02						Riverdale C	ountry School	



Race 14b: 09:24 AM Mens Novice 8+ Flight 2

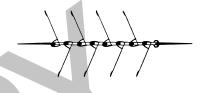


Place	Lane	Organization	Net Time	%	Raw	Handicap	Split	Pts
1st	4	Port Rowing A	05:35.00		05:35.00			
2nd	3	Nutley (L. Hordista)	05:42.12	2.1%	05:42.12		00:00:07.12	
3rd	5	Pelham CRA (D. Michael)	05:52.64	5.3%	05:52.64		00:00:17.64	
4th	1	Iona Prep (M. Berardini)	06:22.33	14.1%	06:22.33		00:00:47.33	
	2	Cold Spring Harbor	Scratch					





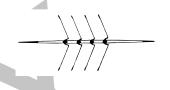
Race 14c: 09:30 AM Mens Novice 8+ Flight 3



Place	Lane	Or	ganization		Net Time	%	Raw	Handicap	Split	Pts
1st	1	Manhasset High Scho	ool (G. Menke)		05:29.00		05:29.00			
2nd	2	Mountain Lakes			05:32.09	0.9%	05:32.09		00:00:03.09	
3rd	4	Port Rowing B			06:35.33	20.2%	06:35.33		00:01:06.33	
4th	5	Syosset Rowing Club			07:14.06	31.9%	07:14.06		00:01:45.06	
1100 I)	1180	1260 	1340 .	1	1420	1:	500 		
1						0	5:29.00	Manhasse	t High Schoo	l
2						05:3	2.09	Mountain l	_akes Rowino	g Club
3		06:35.33	Lebelph					Friends of	Port Rowing	В
4	- Lylyl	07:14.06						Syosset R	owing Club	



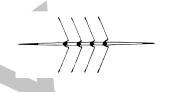
Race 15a: 09:36 AM Womens Novice 4x Flight 1



Place	Lane		Organization		Net Time	%	Raw	Handicap	Split	Pts
1st	2	Navesink River	Rowing (E. Scal	es)	06:58.00		06:58.00			
2nd	6	Pelham CRA (0	G. Mena)		06:59.58	0.4%	06:59.58		00:00:01.58	
3rd	5	City Island (G.	Mandarano)		07:21.64	5.7%	07:21.64		00:00:23.64	
4th	3	ACRA			07:29.13	7.4%	07:29.13		00:00:31.13	
5th	7	New Canaan Cı	rew (A. Tousigna	int)	07:39.35	9.9%	07:39.35		00:00:41.35	
1350 L		1380 .	1410 	1440	1470 		1500			
1					06:58.0	00	Navesink I	River Rowing		
2					06:59.58	- }}}}	Pelham Co	ommunity Rowi	ng Association	
3		07	7:21.64				City Island	Rowing		
4		07:29.13					Advanced	Community Ro	wing Associatio	on INC.
5 _		- 07:39.35					New Cana	an High Schoo	l Crew	



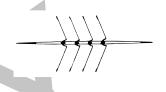
Race 15b: 09:42 AM Womens Novice 4x Flight 2



Place	Lane		Organiz	zation			Net Time	%	Raw	Handicap	Split	Pts
1st	4	Rye HS (I. Syed)					06:56.00		06:56.00			
2nd	7	Sagamore RA					07:13.83	4.3%	07:13.83		00:00:17.83	
3rd	2	Westfield B (m. G	RANTZ)				07:34.69	9.3%	07:34.69		00:00:38.69	
4th	3	Oyster Bay					07:56.88	14.6%	07:56.88		00:01:00.88	
5th	6	Westfield A (T. Ve	enturino)				08:54.47	28.5%	08:54.47		00:01:58.47	
6th	5	Riverhead					10:40.97	54.1%	10:40.97		00:03:44.97	
950 L)	1060 ı l	I	1170 	1	1280 		1390	1	500 _		
1									06:56.00 #	Rye High S	School Crew	
2							0	7:13.83	{ 	Sagamore	Rowing Assoc	ciation
3							07:34.69			Westfield H	ligh School B	
4					07:5	6.88	**			Oyster Bay	High School	
5		0	8:54.47	-1111						Westfield H	ligh School A	
6	- **** 1	0:40.97								Riverhead	High School	



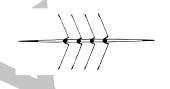
Race 16a: 09:48 AM Mens Novice 4x Flight 1



Place	Lane	Organization		Net Time	%	Raw	Handicap	Split	Pts
1st	2	Navesink River Rowing (M. Burke)		05:49.00		05:49.00			
2nd	5	Rye HS (N. Clickner)		05:53.55	1.3%	05:53.55		00:00:04.55	
3rd	3	RFH Rowing (S. Durdack)		05:55.97	2.0%	05:55.97		00:00:06.97	
4th	6	Oyster Bay		06:43.05	15.5%	06:43.05		00:00:54.05	
5th	4	Pelham CRA (J. Silva)		07:53.92	35.8%	07:53.92		00:02:04.92	
	7	Westfield A (A. Kapadia)		Scratch					
105	0	1140 1230	1320	1410		1500 I			
1					05:49.0	00 Nave	esink River Ro	wing	
2				0	05:53.55	Rye	High School C	rew	
3				05:	55.97	RFH	l Rowing		
4		06:43.05				Oyst	ter Bay High S	chool	
5		···· 07:53.92				Pelh	am Communit	y Rowing Asso	ciation



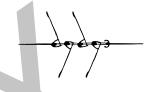
Race 16b: 09:54 AM Mens Novice 4x Flight 2



Place	Lane		Organization	1	Net Time	%	Raw	Handicap	Split	Pts
1st	5	Sagamore RA			05:49.00		05:49.00			
2nd	6	Great River			06:04.36	4.4%	06:04.36		00:00:15.36	
3rd	2	GMS Rowing (E.	. Mihok)		06:31.49	12.2%	06:31.49		00:00:42.49	
4th	7	St. Joseph HS N.	J		06:46.26	16.4%	06:46.26		00:00:57.26	
5th	4	Westfield B (L. D	Oougherty)		07:20.08	26.1%	07:20.08		00:01:31.08	
1150 L)	1220	1290 	1360	1430		1500			
1					0	5:49.00	Sagamor	e Rowing Asso	ociation	
2					06:04.36		Great Riv	ver Rowing		
3			06:31.49				GMS Ro	wing Center		
4		06:46	6.26				St. Josep	h High School	Crew / Falcon F	Rowing
5		07:20.08					Westfield	l High School B	}	



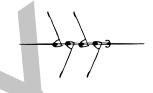
Race 17a: 10:00 AM Womens Ltwt 4+ Flight 1



Place I	Lane	Or	ganization		Net Time	%	Raw	Handicap	Split	Pts
1st	4	Mountain Lakes			06:14.00		06:14.00			
2nd	2	Port Rowing			06:25.77	3.1%	06:25.77		00:00:11.77	
3rd	3	Nutley (J. Delamerce	ed)		06:28.07	3.8%	06:28.07		00:00:14.07	
4th	6	St. John the Baptist			06:41.16	7.3%	06:41.16		00:00:27.16	
5th	1	Bay Shore (C. Cusad	ck)		06:55.31	11.0%	06:55.31		00:00:41.31	
1300 L		1340	1380 	1420 		1460 	15	500 J		
1						06:14	4.00	Mountain L	akes Rowing	Club
2				06:25	.77 -11 1			Friends of F	Port Rowing	
3				06:28.07	- Lepter			Nutley High	School Crew	•
4		(06:41.16					St. John the	e Baptist DHS	Crew
5		06:55.31						Bay Shore	High School	



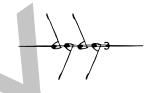
Race 17b: 10:06 AM Womens Ltwt 4+ Flight 2



Place	Lane	Organizat	ion	Net Time	%	Raw	Handicap	Split	Pts
1st	4	City Island (L. Schulman)		06:14.00		06:14.00			
2nd	5	Rye HS (A. Foresman)		06:35.93	5.9%	06:35.93		00:00:21.93	
3rd	2	Manhasset High School (E. I	Desousa)	06:55.86	11.2%	06:55.86		00:00:41.86	
4th	1	Great River		07:00.12	12.3%	07:00.12		00:00:46.12	
	3	Our Lady of Mercy (K. Pedro)	Scratch					
		1300 1340 L L	1380	1420		1460	1500 		
		1				06:14.00	C	ty Island Rowin	g
		2	06:35.93				R	ye High School	Crew
		3 06:55.86 11					М	anhasset High S	School
		4 07:00.12						reat River Rowii	ng



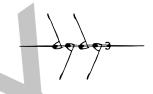
Race 18a: 10:12 AM Mens Ltwt 4+ Flight 1



Place	Lane	Orga	nization		Net Time	%	Raw	Handicap	Split	Pts
1st	3	Rye HS (J. Dailey)			05:29.00		05:29.00			
2nd	4	Pelham CRA (N. Brown	n)		05:45.41	5.0%	05:45.41		00:00:16.41	
3rd	6	Nutley (J. Fett)			06:03.84	10.6%	06:03.84		00:00:34.84	
4th	5	Iona Prep (O. O'Meara)		06:12.36	13.2%	06:12.36		00:00:43.36	
5th	2	Riverdale			06:31.25	18.9%	06:31.25		00:01:02.25	
1250 L 1	O	1300	1350 	1400 	1450 l	05:29.00	1500 Rye	High School C	crew	
2				05:45.41	Į.		Pelh	nam Communit	y Rowing Asso	ciation
3		06:03.84	-tplp				Nutl	ey High Schoo	l Crew	
4		06:12.36					lona	Preparatory S	chool	
5	0	6:31.25					Rive	erdale Country	School	



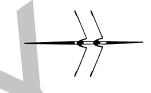
Race 18b: 10:18 AM Mens Ltwt 4+ Flight 2



Place	Lane	Organization		Net Time	%	Raw	Handicap	Split	Pts
1st	5	Manhasset High School		05:47.43		05:47.43			
2nd	2	Sagamore RA		05:50.36	0.8%	05:50.36		00:00:02.93	
3rd	4	Bay Shore (E. Meyn)		06:02.74	4.4%	06:02.74		00:00:15.31	
4th	6	Mountain Lakes		06:11.34	6.9%	06:11.34		00:00:23.91	
5th	3	Great River		06:47.52	17.3%	06:47.52		00:01:00.09	
125 L	0	1300 1350	1400		1450	15	500 J		
1					05:4	47.43	Manhasset	High School	
2					05:50.36	3	Sagamore	Rowing Assoc	ciation
3			06:02.	74			Bay Shore	High School	
4			06:11.34				Mountain L	akes Rowing	Club
5		06:47.52					Great Rive	r Rowing	




Race 19a: 10:24 AM Womens Ltwt 2x Flight 1



Place L	.ane		Organizati	on		Net Time	%	Raw	Handicap	Split	Pts
1st	6	GMS Rowing (A.	Salazar)			06:27.00		06:27.00			
2nd	4	Rye HS B (S. Da		06:56.03	7.5%	06:56.03		00:00:29.03			
3rd	7	ACRA				06:56.65	7.7%	06:56.65		00:00:29.65	
4th	2	Navesink River Ro	owing (D. G	oldwert)		06:58.11	8.0%	06:58.11		00:00:31.11	
5th	3	Pelham CRA (J. I	Bausano)			07:04.12	9.6%	07:04.12		00:00:37.12	
6th	5	Westfield (I. D'Oli	ier-Lees)			07:34.68	17.5%	07:34.68		00:01:07.68	
1250 L		1300	1350 	14	100	1450 	1	500			
1						06	:27.00	GMS Row	ring Center		
2			06:	56.03				Rye High	School Crew B		
3			06:8	56.65				Advanced	Community Ro	wing Association	n INC.
4			06:58	3.11				Navesink	River Rowing		
5			07:04.12					Pelham C	ommunity Rowi	ng Association	
6	-{	07:34.68						Westfield	High School		



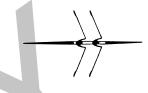
Race 19b: 10:30 AM Womens Ltwt 2x Flight 2



Place	Lane	Organiza	tion	Net Time	%	Raw	Handicap	Split	Pts
1st	5	Long Island RC (C. Davis)		06:27.00		06:27.00			
2nd	2	Great River (M. Newman)		06:43.13	4.2%	06:43.13		00:00:16.13	
3rd	4	Rye HS A (E. Kinstel)		07:05.39	9.9%	07:05.39		00:00:38.39	
4th	3	Friends Academy A (E. Kar	ageorgiou)	08:06.35	25.7%	08:06.35		00:01:39.35	
5th	6	Sagamore RA	09:04.57	40.7%	09:04.57		00:02:37.57		
105 L	0	1140 1	230 132 	20	1410	15	500 J		
1						06:27.00	Long Island	d Rowing Club	o, Inc.
2				06	:43.13 **	-	Great Rive	r Rowing	
3			07:0	05.39 #			Rye High S	School Crew A	\
4		08:06.35 #					Friends Ac	ademy Crew /	Д
5	5 # 09:04.57						Sagamore	Rowing Association	ciation



Race 20a: 10:36 AM Mens Ltwt 2x Flight 1



					<u> </u>					
Place I	_ane		Organization		Net Time	%	Raw	Handicap	Split	Pts
1st	2	Amadeusz Row	ving Academy B (T.	Russell-Yeh)	05:43.00		05:43.00			
2nd	3	Great River (H	. O'Rourke)		05:45.00	0.6%	05:45.00		00:00:02.00	
3rd	7	North Jersey			05:58.09	4.4%	05:58.09		00:00:15.09	
4th	1	St. Joseph HS I	NJ		06:19.01	10.5%	06:19.01		00:00:36.01	
5th	6	Westfield (R. C	Childs)		06:23.98	11.9%	06:23.98		00:00:40.98	
6th	4	Pelham CRA B	(G. Siegel)		06:51.56	20.0%	06:51.56		00:01:08.56	
	5	ACRA B			Scratch					
12 l	00	1260 , l	1320	1380 	1440	05:42.00	1500	voz Dougina Acc	dom. / D	
 2						05:43.00 5:45.00 {{		ısz Rowing Aca	aemy B	
 3				05.6	58.09 {{	0.43.00		iver Rowing		
ა 1			06:19.01		0.09 11			ersey Rowing	Crew / Falcon F	20win
 5			06:23.98					d High School	Ciew / Laicon F	COWIL
			00.23.90					J	wing Association	• D
6		51.56					···	Community Ro	wing Associatior	ID



Race 20b: 10:42 AM Mens Ltwt 2x Flight 2

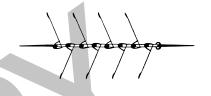


Place	Lane	Organization	Net Time	%	Raw	Handicap	Split	Pts
1st	6	Amadeusz Rowing Academy A (J. Karen)	05:30.00		05:30.00			
2nd	7	ACRA A	05:30.66	0.2%	05:30.66		00:00:00.66	
3rd	8	Rye HS (J. Dailey)	05:43.45	4.1%	05:43.45		00:00:13.45	
4th	3	GMS Rowing A (K. Jonke)	05:51.98	6.7%	05:51.98		00:00:21.98	
5th	1	Pelham CRA A (E. McGaley)	05:55.76	7.8%	05:55.76		00:00:25.76	
6th	4	Sagamore RA	06:28.95	17.9%	06:28.95		00:00:58.95	
7th	2	Navesink River Rowing (C. Steinhacker)	06:32.45	18.9%	06:32.45		00:01:02.45	
8th	5	Friends Academy A (S. Aziz)	06:34.25	19.5%	06:34.25		00:01:04.25	

Place La	ne	Organization		Net Tin	ne %	Raw	Handicap	Split	Pts
1200	1260	1320	1380	1440	15	00			
1	ı	1 1		<u> </u>	05:30.00	Amadeusz	Rowing Academy	A	
2					05:30.66	Advanced	Community Rowin	g Associatio	on INC. A
3			05:	<i>43.45</i> ₩		Rye High S	School Crew		
4			05:51.98 ++			GMS Row	ing Center A		
5		08	5:55.76			Pelham Co	ommunity Rowing	Association .	Α
6	06:28.95					Sagamore	Rowing Association	on	
7	06:32.45					Navesink F	River Rowing		
8 06	:34.25 {{					Friends Ac	ademy Crew A		




Race 21a: 11:00 AM Womens JV 8+ Flight 1



Place	Lane	Org	janization		Net Time	%	Raw	Handicap	Split	Pts
1st	4	RNY - Queens (N. Ma	ackey)		05:50.00		05:50.00			
2nd	5	RNY - Manhattan (A.	Arroyo)		05:58.64	2.5%	05:58.64		00:00:08.64	
3rd	2	St. John the Baptist			06:06.73	4.8%	06:06.73		00:00:16.73	
4th	1	Pelham CRA (C. Moy	nihan)		06:23.23	9.5%	06:23.23		00:00:33.23	
5th	6	St. Anthony's			06:27.11	10.6%	06:27.11		00:00:37.11	
6th	7	Horace Mann (S. Der	ecktor)		06:34.91	12.8%	06:34.91		00:00:44.91	
7th	3	Our Lady of Mercy (H	. Karen)		07:10.57	23.0%	07:10.57		00:01:20.57	
120 L	0	1260	1320 	1380	1440		1500 			
1						05:50.00	Row	/ New York - Q	ueens	
2					05:58.64	Irlight.	Row	New York - M	anhattan	
3				06:06.73	3 - Sphippin		St. C	John the Baptis	t DHS Crew	
4			06:23.23	- Lykpkply			Pell	nam Communit	y Rowing Asso	ciation
5			06:27.11	tolo			St. /	Anthony's High	School Crew	
6		06:34.9	1 - Lylylyly				Hora	ace Mann Scho	ool	
7	LLLL	07:10.57					Our	Lady of Mercy	Academy (OLN	MA)



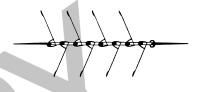
Race 21b: 11:06 AM Womens JV 8+ Flight 2



Place	Lane	Organization	Net Time	%	Raw	Handicap	Split	Pts
1st	3	Manhasset High School A (I. Caton)	05:43.00		05:43.00			
2nd	1	Nutley (M. Mackle)	05:51.51	2.5%	05:51.51		00:00:08.51	
3rd	5	Port Rowing	06:00.51	5.1%	06:00.51		00:00:17.51	
4th	6	Manhasset High School B (A. Crewe)	06:06.86	7.0%	06:06.86		00:00:23.86	
5th	2	Bay Shore (N. Montoya)	07:23.31	29.2%	07:23.31		00:01:40.31	
6th	7	Syosset Rowing Club (K. Prestegaard)	07:35.96	32.9%	07:35.96		00:01:52.96	
	4	Great River	Did Not Finish					
1100)	1180 1260	1340	1420		1500		
1					05:43.00	ـــــا اباراراد Manha	sset High Sch	nool A
2				05:51.5	1 - Lyliphy	Nutley	High School	Crew
3			06:00.5	1 - Irling		Friends	s of Port Rowi	ing
4			06:06.86 - 1 ₁	L		Manha	sset High Sch	nool B
5		07:23.31				Bay Sh	nore High Sch	ool
6	Lekele	07:35.96				Syosse	et Rowing Clu	b




Race 22a: 11:12 AM Mens JV 8+ Flight 1



				<u> </u>					
Place	Lane	Organization		Net Time	%	Raw	Handicap	Split	Pts
1st	7	St. Anthony's		05:16.00		05:16.00			
2nd	6	RNY - Manhattan (J. Franco)		05:19.44	1.1%	05:19.44		00:00:03.44	
3rd	4	Iona Prep (Z. Falch)		05:25.93	3.1%	05:25.93		00:00:09.93	
4th	2	Nutley (V. Elopre)		05:34.39	5.8%	05:34.39		00:00:18.39	
5th	3	Horace Mann (E. Parisier)		06:16.45	19.1%	06:16.45		00:01:00.45	
6th	1	St. John the Baptist		06:56.60	31.8%	06:56.60		00:01:40.60	
	5	Great River		Did Not Finish					
1100 I		1180 1260	1340		420	150	00		
1					05:	16.00	St. Anthony'	s High School	Crew
2					05:19.4	14 -4-14-14	Row New Yo	ork - Manhatta	ın
3				05:2	5.93 - 1.1.1.1.1	-	Iona Prepara	atory School	
4			0	5:34.39	-		Nutley High	School Crew	
5		06:16.45 ·····					Horace Man	n School	
6	~ <i>L_LL_TL_TL</i>	06:56.60					St. John the	Baptist DHS (Crew



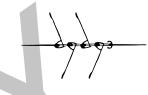
Race 22b: 11:18 AM Mens JV 8+ Flight 2



				<u> </u>						
Place	Lane		Organization		Net Time	%	Raw	Handicap	Split	Pts
1st	1	New Canaan Cre	w A (J. Hilton)		05:49.00		05:49.00			
2nd	6	Pelham CRA (M.	Rubbo)		05:56.09	2.0%	05:56.09		00:00:07.09	
3rd	5	Port Rowing			06:00.43	3.3%	06:00.43		00:00:11.43	
4th	4	Mountain Lakes			06:06.52	5.0%	06:06.52		00:00:17.52	
5th	3	New Canaan Cre	w B (M. Lindeis))	06:15.75	7.7%	06:15.75		00:00:26.75	
6th	2	Manhasset High S	School		06:27.17	10.9%	06:27.17		00:00:38.17	
1300 I	0	1340 . I	1380	1420	1460		1500 I			
1		•			05.	49.00	New	Canaan High	School Crew A	\
2				05:	56.09 - 1111		Pelh	am Communit	y Rowing Asso	ciation
3				06:00.43	Lebeber		Frier	nds of Port Ro	wing	
4			06:0	06.52 Lette			Mou	ntain Lakes Ro	owing Club	
5		06	:15.75				New	Canaan High	School Crew B	}
6	06	:27.17 - Lylylyly					Manl	nasset High S	chool	



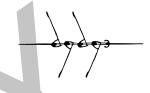
Race 23a: 11:24 AM Womens Novice 4+ Flight 1



Place I	_ane		Organization		Net Time	%	Raw	Handicap	Split	Pts
1st	5	RFH Rowing (C. \	/alko)		06:58.00		06:58.00			
2nd	2	Port Rowing			07:03.24	1.3%	07:03.24		00:00:05.24	
3rd	3	New Canaan Crew	/ (L. Hauben)		07:03.87	1.4%	07:03.87		00:00:05.87	
4th	4	Nutley (A. Feaster	·)		07:15.53	4.2%	07:15.53		00:00:17.53	
	1	St. John the Baptis	st		Scratch					
1400 		1420	1440 . l	1460		1480	15	600 J		
1					0	6:58.00 -		RFH Rowin	g	
2				07:03.24	4			Friends of F	Port Rowing	
3				07:03.87	- = = = = = = = = = = = = = = = = = = =			New Canaa	n High Schoo	l Crew
4		07:15.53	= 					Nutley High	School Crew	



Race 23b: 11:30 AM Womens Novice 4+ Flight 2



Place I	Lane		Organizatior		Net Tir	ne	%	Raw	Handicap	Split	Pts
1st	1	Manhasset High	School B		06:51.	00		06:51.00			
2nd	5	RNY - Manhatta	n (A. Veras)		06:58.	80	1.7%	06:58.08		00:00:07.08	
3rd	3	Riverdale			07:08.	72	4.3%	07:08.72		00:00:17.72	
4th	2	Huntington A			09:10.	22	33.9%	09:10.22		00:02:19.22	
	4	Riverhead A			Did N Finis			M			
1100 I		1180 . l	1260)	1340		1420		1500 		
1								06:51.00	Manhas	set High Scho	ool B
2							06:58	3.08	Row Nev	w York - Man	hattan
3					0	7:08.	72		Riverdal	e Country Sc	hool
4	1-1	9:10.22								on High Scho	ool A



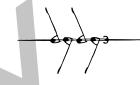
Race 23c: 11:36 AM Womens Novice 4+ Flight 3



Place	Lane	Org	anization		Net Time	%	Raw	Handicap	Split	Pts
1st	4	Rye HS (I. Syed)			06:33.00		06:33.00			
2nd	1	Manhasset High School	ol A		06:41.09	2.1%	06:41.09		00:00:08.09	
3rd	3	Knox Falcons			06:57.57	6.3%	06:57.57		00:00:24.57	
4th	2	Bay Shore (E. Macfad	den)		07:24.42	13.1%	07:24.42		00:00:51.42	
	5	McGann Mercy (J. Str	obel)		Did Not Finish					
130	00	1340	1380 I	1420		1460		1500 I		
1						0	6:33.00	Rye Hi	gh School Cre	ew
2					06:41.	09		Manha	sset High Sch	nool A
3			06:57.57	-tel-				The Kr	ox School	
4		07:24.42						Bay Sh	ore High Sch	ool



Race 23d: 11:42 AM Womens Novice 4+ Flight 4

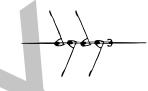


	Fli	ight 4					
Place Lan	e Organization	Net Time	%	Raw	Handicap	Split	Pts
1st 3	Our Lady of Mercy (K. Giglio)	07:07.00		07:07.00			
2nd 5	Mountain Lakes	07:07.58	0.1%	07:07.58		00:00:00.58	
3rd 6	McGann Mercy (J. Strobel)	07:08.21	0.3%	07:08.21		00:00:01.21	
4th 4	Huntington B	07:08.82	0.4%	07:08.82		00:00:01.82	
5th 1	Horace Mann (O. Kester)	07:09.41	0.6%	07:09.41		00:00:02.41	
6th 2	Riverhead B	07:10.03	0.7%	07:10.03		00:00:03.03	
	1450 1460 1	07:09.41	.82	1490	Mount McGa	ady of Mercy Academ tain Lakes Rowing Clu nn Mercy High Schoo ngton High School B	ub

Riverhead High School B



Race 24a: 11:48 AM Mens Novice 4+ Flight 1

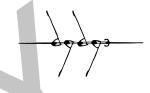


Place	Lane	Organization	Net Time	%	Raw	Handicap	Split	Pts
1st	3	Port Rowing A	05:55.00		05:55.00			
2nd	7	Iona Prep (Z. Pedersen)	06:27.69	9.2%	06:27.69		00:00:32.69	
3rd	5	St. Anthony's	06:30.67	10.0%	06:30.67		00:00:35.67	
4th	6	Bay Shore (J. Cerabino)	06:52.99	16.3%	06:52.99		00:00:57.99	
5th	4	Knox Falcons	07:28.21	26.3%	07:28.21		00:01:33.21	
	1	Mountain Lakes B (A. Thomson)	Did Not Finish					
	2	Manhasset High School B (W. Boutalis)	Did Not Finish		•			

Place Lane		Organization		Net Time	%	Raw	Handicap	Split	Pts
1150	1220 I	1290	1360		1430 I	15	00		
1					0:	5:55.00	Friends of Po	rt Rowing A	
2			06:27.69				Iona Preparat	ory School	
3		0	6:30.67 - H				St. Anthony's	High Schoo	ol Crew
4	06:5	52.99					Bay Shore Hi	gh School	
5	07:28.21						The Knox Sch	nool	



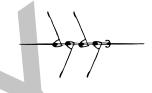
Race 24b: 11:54 AM Mens Novice 4+ Flight 2



Place	Lane		Organization		Net Time	%	Raw	Handicap	Split	Pts
1st	4	Nutley			05:59.00		05:59.00			
2nd	2	Manhasset High Sc	hool A (G. Menke)		06:02.14	0.9%	06:02.14		00:00:03.14	
3rd	5	Port Rowing B			06:14.23	4.2%	06:14.23		00:00:15.23	
4th	1	Rye HS (N. Clickne	er)		06:27.59	8.0%	06:27.59		00:00:28.59	
5th	6	St. John the Baptist			07:04.23	18.2%	07:04.23		00:01:05.23	
1250 I		1300	1350 	1400 		1450	15	500 I		
1						05:5	59.00	Nutley High	School Crew	1
2						06:02.14	-III	Manhasset	High School	A
3				06:14	.23			Friends of F	Port Rowing B	}
4			06:27.59	Li				Rye High S	chool Crew	
5	- LyLy	07:04.23						St. John the	e Baptist DHS	Crew



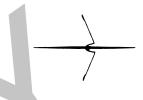
Race 24c: 12:00 PM Mens Novice 4+ Flight 3



Place	Lane		Organiza	tion		Net Time	%	Raw	Handicap	Split	Pts
1st	3	RFH Rowing (G. Littman)			05:27.00		05:27.00			
2nd	5	Mountain Lakes	s A			05:43.66	5.1%	05:43.66		00:00:16.66	
3rd	4	Sagamore RA				05:56.38	9.0%	05:56.38		00:00:29.38	
4th	1	Great River				06:29.13	19.0%	06:29.13		00:01:02.13	
5th	7	Cold Spring Ha	irbor (J. Hub	ner)		06:44.96	23.8%	06:44.96		00:01:17.96	
6th	2	Horace Mann	(A. Tillinghas	t-Raby)		07:21.89	35.1%	07:21.89		00:01:54.89	
1050 I	1	1140	1230	1320 	1410	15	00				
1						05:27.00	RFH Rowi	ng			
2					05:43.66		Mountain	Lakes Rowing C	Club A		
3				05:56.38	- 111		Sagamore	Rowing Associ	ation		
4			06:29.13				Great Rive	er Rowing			
5		06:44.96	-tele				Cold Sprin	ng Harbor HS/Co	old Spring Harbor	r Rowing Associat	ion, Inc.
6	-	07:21.89					Horace Ma	ann School			



Race 25a: 12:06 PM Womens JV 1x Flight

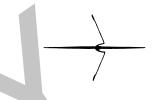


Place	Lane	Organization	Net Time	%	Raw	Handicap	Split	Pts
1st	6	Amadeusz Rowing Academy (G. Goodyear)	06:37.00		06:37.00			
2nd	4	Long Island RC (L. Sanchez)	06:37.97	0.2%	06:37.97		00:00:00.97	
3rd	7	ACRA	06:55.67	4.7%	06:55.67		00:00:18.67	
4th	5	East End (N. Ortiz-Langleben)	06:57.19	5.1%	06:57.19		00:00:20.19	
5th	3	Amadeusz Rowing Academy (A. LoCastro)	07:00.97	6.0%	07:00.97		00:00:23.97	
6th	8	Amadeusz Rowing Academy (J. Coleman)	08:08.11	22.9%	08:08.11		00:01:31.11	
7th	1	Friends Academy (S. Richter)	08:08.72	23.1%	08:08.72		00:01:31.72	
8th	2	Knox Falcons (H. Schwartz)	08:34.72	29.7%	08:34.72		00:01:57.72	

Place Lane		Organization		Net Time	%	Raw	Handicap	Split	Pts
1100 I	1180 . I	1260	1340	1420 . I	1	500 I			
1					06:37.00	_ ← Amadeu	sz Rowing Acader	ny	
2				C	6:37.97	Long Isla	and Rowing Club,	nc.	
3				06:55.67 +		Advance	d Community Row	ing Associa	tion INC.
4				06:57.19 +		East End	d Rowing Institute,	LTD.	
5			07	7:00.97 +		Amadeu	sz Rowing Acader	ny	
6	08:08.11 →	_				Amadeu	sz Rowing Acader	ny	
7	08:08.72	-				Friends	Academy Crew		
8 08:34.7	2 +					The Kno	x School		



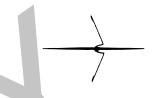
Race 26a: 12:12 PM Mens JV 1x Flight 1



Place	Lane	Organization	Net Time	%	Raw	Handicap	Split	Pts
1st	5	Long Island RC (A. Fernandez)	06:20.00		06:20.00			
2nd	4	Amadeusz Rowing Academy (T. Chabowski)	06:22.45	0.6%	06:22.45		00:00:02.45	
3rd	2	Amadeusz Rowing Academy (J. Karen)	06:23.64	1.0%	06:23.64		00:00:03.64	
4th	3	Rye HS (R. Nelson, III)	08:23.18	32.4%	08:23.18		00:02:03.18	
110(_)	1180 1260 1340		1420	1	500 J		
1					06:20.00	← Long Islan	d Rowing Clu	b, Inc.
2				0	6:22.45 +	Amadeusz	Rowing Acad	demy
3				06	5:23.64 +	Amadeusz	Rowing Acad	demy
4	-{	08:23.18	7			Rye High	School Crew	



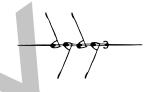
Race 26b: 12:18 PM Mens JV 1x Flight 2



Place	Lane	Orga	nization		Net Time	%	Raw	Handicap	Split	Pts
1st	4	East End (m. hubbard)			06:20.00		06:20.00			
2nd	1	Amadeusz Rowing Acad	demy (K. Dworak)		06:34.82	3.9%	06:34.82		00:00:14.82	
3rd	3	Amadeusz Rowing Acad	lemy (C. Taylor)		07:03.94	11.6%	07:03.94		00:00:43.94	
4th	2	Noank (N. Bibeau)			07:22.41	16.4%	07:22.41		00:01:02.41	
1250 L)	1300	1350 	1400 		1450	150	00		
1						06	6:20.00	East End Ro	wing Institute	, LTD.
2				06	6:34.82			Amadeusz F	Rowing Acade	my
3		07:03.94	+					Amadeusz F	Rowing Acade	my
4	7:22.	41 +						Noank Rowi	ng Club	




Race 27a: 01:36 PM Womens Varsity 4+ Flight 1



Place	Lane		Organi	zation		Net Time	%	Raw	Handicap	Split	Pts
1st	5	Manhasset Hig	h School (I	E. Gillis)		06:20.45		06:20.45			
2nd	3	Nutley (G. Len	itini)			06:29.92	2.5%	06:29.92		00:00:09.47	
3rd	7	Cold Spring Ha	arbor (M. H	ubner)		06:33.00	3.3%	06:33.00		00:00:12.55	
4th	6	Rye HS (K. My	yers)			06:36.42	4.2%	06:36.42		00:00:15.97	
5th	2	McGann Mercy	/			07:13.93	14.1%	07:13.93		00:00:53.48	
6th	4	Pelham CRA (M. Scovotti)		07:49.96	23.5%	07:49.96		00:01:29.51	
1200 I		1260 	1320 I	1380	1440	15	500 I				
1						06:20.45	Manhasse	et High School			
2					06:29.92	- April	Nutley Hig	h School Crew			
3					06:33.00		Cold Sprir	ng Harbor HS/C	old Spring Harbo	r Rowing Associat	ion, Inc.
4					06:36.42		Rye High	School Crew			
5		07:13.93	-I _I I _I				McGann N	Mercy High Sch	ool		
6	· 07:4	19.96					Pelham C	ommunity Rowi	ing Association		



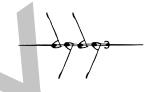
Race 27b: 01:42 PM Womens Varsity 4+ Flight 2



Place	Lane	(Organization		Net Time	%	Raw	Handicap	Split	Pts
1st	5	Port Rowing			06:06.00		06:06.00			
2nd	4	Mountain Lakes			06:09.11	0.8%	06:09.11		00:00:03.11	
3rd	3	Bay Shore (K. Cors	sini)		06:11.58	1.5%	06:11.58		00:00:05.58	
4th	6	St. John the Baptist	t		06:27.81	6.0%	06:27.81		00:00:21.81	
5th	7	Our Lady of Mercy	(M. Surprise)		07:18.80	19.9%	07:18.80		00:01:12.80	
1200 L		1260	1320 	1380	144	.0	1500 J			
1						06:06.	00 - F	riends of Port I	Rowing	
2						06:09.11		Mountain Lakes	Rowing Club	
3					06:1	11.58	Ε	Bay Shore High	School	
4				06:27.81	LpLp		5	St. John the Ba _l	otist DHS Crev	V
5 (7:18.8	30 dele						Our Lady of Me	rcy Academy (OLMA



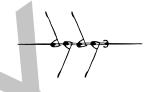
Race 27c: 01:48 PM Womens Varsity 4+ Flight 3



	5									
Place I	Lane		Organization		Net Time	%	Raw	Handicap	Split	Pts
1st	5	RFH Rowing (E. \	Vorobel)		06:38.00		06:38.00			
2nd	6	RNY - Manhattan	(S. Carter)		07:14.93	9.3%	07:14.93		00:00:36.93	
3rd	2	St. Anthony's			07:24.41	11.7%	07:24.41		00:00:46.41	
4th	4	Horace Mann (S.	Derecktor)		07:25.68	12.0%	07:25.68		00:00:47.68	
5th	7	RNY - Queens (H	. Paliya)		07:44.68	16.8%	07:44.68		00:01:06.68	
6th	3	Hewitt (C. Dunetz)		08:16.04	24.6%	08:16.04		00:01:38.04	
1150 I		1220	1290	1360		1430 I	150	00		
1						06.	38.00	RFH Rowing	9	
2				07:14.93				Row New Y	ork - Manhatta	an
3			07:	24.41 ····				St. Anthony'	s High School	l Crew
4			07:2	5.68 - 1-1-				Horace Man	n School	
5		07:44	1.68 h					Row New Y	ork - Queens	
6 08.	:16.0							The Hewitt S	School	




Race 28a: 01:54 PM Mens Varsity 4+ Flight 1



Place	Lane	Or	ganization		Net Time	%	Raw	Handicap	Split	Pts
1st	1	Mountain Lakes			05:32.00		05:32.00			
2nd	2	Bay Shore A (S. Quir	rino)		05:35.04	0.9%	05:35.04		00:00:03.04	
3rd	4	Nutley (B. Valentin)			05:57.82	7.8%	05:57.82		00:00:25.82	
4th	3	Knox Falcons			06:42.58	21.3%	06:42.58		00:01:10.58	
1200)	1260	1320 	1380		1440	15	500 J		
1						0.	5:32.00 - til	Mountain	Lakes Rowing	g Club
2						05:35	.04	Bay Shore	High School	Α
3				05:57.82				Nutley Hig	h School Cre	W
4		06:42.58						The Knox	School	



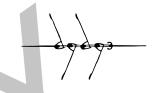
Race 28b: 02:00 PM Mens Varsity 4+ Flight 2



Place I	_ane	Organizat	ion	Net Time	%	Raw	Handicap	Split	Pts
1st	1	Port Rowing		06:04.00		06:04.00			
2nd	4	Rye HS (L. Wilson)		06:24.07	5.5%	06:24.07		00:00:20.07	
3rd	5	Pelham CRA (W. Anderson)		06:51.65	13.1%	06:51.65		00:00:47.65	
4th	3	St. Anthony's		07:03.86	16.4%	07:03.86		00:00:59.86	
5th	2	Iona Prep (A. Calvi)		07:07.36	17.4%	07:07.36		00:01:03.36	
	6	Bay Shore C		Did Not					
				<u>Finish</u>					
1250		1300 1350	1400	1450		1500			
1					06:04.00		nds of Port Rov	wing	
2			06:24.07			Rye	High School C	rew	
3		06:51.65				Pelh	nam Communit	y Rowing Asso	ciation
4		07:03.86				St. A	Anthony's High	School Crew	
5	~ <i>l</i>	07:07.36				 lona	Preparatory S	School	



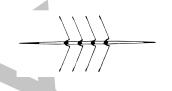
Race 28c: 02:06 PM Mens Varsity 4+ Flight 3



Place	Lane		Organiza	ation		Net Time	%	Raw	Handicap	Split	Pts
1st	4	Long Island RC (P. Kenned	ly)		05:35.00		05:35.00			
2nd	3	Manhasset High S	School			05:40.40	1.6%	05:40.40		00:00:05.40	
3rd	5	Cold Spring Harbo	or (C. Mag	ggiore)		05:44.31	2.8%	05:44.31		00:00:09.31	
4th	2	Bay Shore B (D.	Malina)			05:54.09	5.7%	05:54.09		00:00:19.09	
5th	1	Horace Mann (A.	Culbert)			05:58.64	7.1%	05:58.64		00:00:23.64	
1350 I		1380 	1410 	1440 I	1470	15	500				
1					05:3	5.00 - III	Long Islan	nd Rowing Club,	Inc.		
2				05:	40.40		Manhasse	t High School			
3				05:44.31			Cold Sprin	ng Harbor HS/C	old Spring Harbo	Rowing Associat	tion, Inc.
4		05:54.09					Bay Shore	High School B			
5		05:58.64					Horace Ma	ann School			



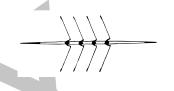
Race 29a: 02:12 PM Womens JV 4x Flight 1



Place L	_ane	Organizatio	1	Net Time	%	Raw	Handicap	Split	Pts
1st	4	City Island (L. Schulman)		05:48.52		05:48.52			
2nd	1	Pelham CRA A (B. TERKUILE)		06:02.70	4.1%	06:02.70		00:00:14.18	
3rd	3	Sagamore RA		06:26.40	10.9%	06:26.40		00:00:37.88	
4th	5	Westfield (Z. Hays)		07:30.11	29.1%	07:30.11		00:01:41.59	
5th	2	Pelham CRA B (T. Alarcon)		08:19.84	43.4%	08:19.84		00:02:31.32	
	6	RFH Rowing		Did Not Finish					
1000 L		1100 1200	1300	1400		1500			
1					05:48.5	2 City Is	land Rowing		
2				06:02.70) {{{}	Pelhar	m Community	Rowing Associa	ation A
3			06:26.40	+		Sagan	nore Rowing A	ssociation	
4		07:30.11 ****				Westfi	eld High Scho	ol	
5	-{{{{}}}	08:19.84				Pelhar	m Community	Rowing Associa	ation B



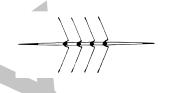
Race 29b: 02:18 PM Womens JV 4x Flight 2



Place	Lane		Organization		Net Time	%	Raw	Handicap	Split	Pts
1st	5	Rye HS (A. Fores	man)		06:16.00		06:16.00			
2nd	3	Long Island RC A	(O. Acuna)		06:23.09	1.9%	06:23.09		00:00:07.09	
3rd	2	Long Island RC B	(p. landrio)		06:34.15	4.8%	06:34.15		00:00:18.15	
4th	4	Huntington			07:25.51	18.5%	07:25.51		00:01:09.51	
1250 L)	1300 .	1350 	1400		1450	150	00		
1						06:1	16.00	Rye High Sch	nool Crew	
2					06:2	3.09	_	Long Island F	Rowing Club,	Inc. A
3				06:34.15	5 ++++			Long Island F	Rowing Club,	Inc. B
4 -	1444	07:25.51						Huntington H	igh School	



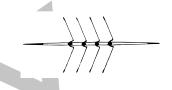
Race 30a: 02:24 PM Mens JV 4x Flight 1



Place	Lane	Organization	Net Time	%	Raw	Handicap	Split	Pts	
1st	5	Amadeusz Rowing Academy (J. Karen)	05:08.09		05:08.09		00:00:06.09		
2nd	7	GMS Rowing (K. Jonke)	05:09.98	0.6%	05:09.98		00:00:07.98		
3rd	1	Pelham CRA (M. Facciuto)	05:43.06	11.4%	05:43.06		00:00:41.06		
4th	6	Sagamore RA A	05:54.85	15.2%	05:54.85		00:00:52.85		
5th	3	Long Island RC (O. Yaari)	06:22.16	24.0%	06:22.16		00:01:20.16		
6th	2	Sagamore RA B	06:33.26	27.6%	06:33.26		00:01:31.26		
	4	ACRA	Did Not Finish						
	115 I	0 1220 1290 1360	1	430	1500 I				
	1			05:08	3.09 **** A	Amadeusz Rowin	g Academy		
	2			05:09.9	8 **** C	SMS Rowing Cer	nter		
	3	05:43.06			F	Pelham Commun	ity Rowing Asso	ciation	
	4	05:54.85 ****				Sagamore Rowing	g Association A		
	5	06:22.16 ++++			L	ong Island Rowi	ng Club, Inc.		
	6	₩ 06:33.26			S	Sagamore Rowing	g Association B		



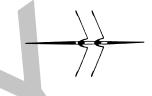
Race 30b: 02:30 PM Mens JV 4x Flight 2



Place	Lane	Or	ganization		Net Time	%	Raw	Handicap	Split	Pts
1st	1	New Canaan Crew (F	P. Curley)		05:32.00		05:32.00			
2nd	5	St. Joseph HS NJ A			05:42.12	3.0%	05:42.12		00:00:10.12	
3rd	6	Westfield A (N. Calca	igno)		05:46.02	4.2%	05:46.02		00:00:14.02	
4th	4	St. Joseph HS NJ B			05:53.65	6.5%	05:53.65		00:00:21.65	
5th	7	RFH Rowing (A. Elde	erhorst)		06:07.94	10.8%	06:07.94		00:00:35.94	
6th	3	Riverhead			06:25.35	16.1%	06:25.35		00:00:53.35	
7th	2	Westfield B (A. Smith)		07:14.35	30.8%	07:14.35		00:01:42.35	
1100 I)	1180	1260	1340	1420	15	500 I			
1					05	5:32.00	New Canaa	an High School	Crew	
2					05:42.12	-	St. Joseph	High School C	rew / Falcon Ro	wing A
3					05:46.02 ****		Westfield H	ligh School A		
4				05:53.6	5		St. Joseph	High School C	rew / Falcon Ro	wing B
5			06:0	7.94 ****			RFH Rowin	g		
6		06	:25.35 ++++				Riverhead	High School		
7	4	07:14.35					Westfield H	ligh School B		




Race 31a: 02:36 PM Womens Varsity 2x Flight 1



Place	Lane		Organizatio	on	Net Time	%	Raw	Handicap	Split	Pts
1st	4	Amadeusz Rowi	ing Academy A	(J. Vascotto)	05:58.00		05:58.00			
2nd	5	City Island (K. 7	Γhomas)		06:01.85	1.1%	06:01.85		00:00:03.85	
3rd	3	Long Island RC	(M. Prince)		06:07.84	2.7%	06:07.84		00:00:09.84	
4th	7	Great River (M.	Parente)		06:27.40	8.2%	06:27.40		00:00:29.40	
	2	ACRA			Did Not Finish					
	6	Pelham CRA (J. Rivera)			Did Not Finish					
		1350 	1380 	1410	1440	147 	70	1500 I		
		1					05:58.00 -	Amadeu	sz Rowing Acad	lemy A
		2				06:01.8	5	City Islar	nd Rowing	
		3			06:07.84	<u> </u>		Long Isla	and Rowing Clul	b, Inc.
		4 06:2	7.40					Great Ri	ver Rowing	



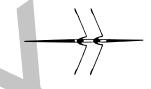
Race 31b: 02:42 PM Womens Varsity 2x Flight 2



Place	Lane		Organization		Net Time	%	Raw	Handicap	Split	Pts
1st	5	GMS Rowing (E.	Kemp)		06:03.06		06:03.06			
2nd	3	ACRA A			06:26.57	6.5%	06:26.57		00:00:23.51	
3rd	6	Rye HS (I. Kacha	1)		06:49.76	12.9%	06:49.76		00:00:46.70	
4th	4	Riverhead			07:03.66	16.7%	07:03.66		00:01:00.60	
5th	2	McGann Mercy			08:07.45	34.3%	08:07.45		00:02:04.39	
1100 L		1180 	1260 	1340	1420 	15	00			
1					06	6:03.06 #	GMS Rowin	ng Center		
2				06:26.57	#		Advanced C	Community Row	ing Association	INC. A
3			06:49.	76 -			Rye High S	chool Crew		
4			07:03.66 #				Riverhead I	High School		
5 +	08:	07.45					McGann Me	ercy High Schoo	ol	



Race 32a: 02:48 PM Mens Varsity 2x Flight 1

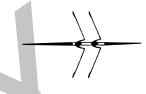


Place	Lane	Organization	Net Time	%	Raw	Handicap	Split	Pts
1st	6	ACRA	05:32.00		05:32.00			
2nd	3	Amadeusz Rowing Academy A (A. Friedlander)	05:41.96	3.0%	05:41.96		00:00:09.96	
3rd	2	St. Joseph HS NJ	05:58.54	8.0%	05:58.54		00:00:26.54	
4th	7	Noank (J. Bied)	06:07.38	10.7%	06:07.38		00:00:35.38	
5th	1	McGann Mercy (J. DOMALESKI)	06:22.32	15.2%	06:22.32		00:00:50.32	
6th	4	Navesink River Rowing (B. Gioggia)	07:14.23	30.8%	07:14.23		00:01:42.23	
	5	Long Island RC (P. Kennedy)	Did Not Finish					
	8	St. John the Baptist	Did Not Finish					

Place Lane		Organization		Net Time	%	Raw	Handicap	Split	Pts
1100 L	1180 	1260 	1340 I	1420 	1	500 		1	
1				05	5:32.00	Advance	d Community Row	ing Associa	ition INC.
2				05:41.96	-	Amadeus	z Rowing Academ	ny A	
3			05:58.54			St. Josep	h High School Cre	ew / Falcon	Rowing
4			06:07.38			Noank R	owing Club		
5		06:22.32 #				McGann	Mercy High Schoo	ol	
6	07:14.23					Navesink	River Rowing		



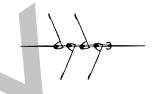
Race 32b: 02:54 PM Mens Varsity 2x Flight 2



Place	Lane	Or	ganization		Net Time	%	Raw	Handicap	Split	Pts
1st	3	GMS Rowing (C. Do	nadio)		05:26.00		05:26.00			
2nd	1	Peconic (B. McKissic	ck)		05:45.77	6.1%	05:45.77		00:00:19.77	
3rd	5	Rye HS (T. Clickner)			05:51.08	7.7%	05:51.08		00:00:25.08	
4th	7	Westfield (T. Orr)			06:21.67	17.1%	06:21.67		00:00:55.67	
5th	2	Pelham CRA B (D. S	Sussman)		06:31.34	20.0%	06:31.34		00:01:05.34	
6th	6	Amadeusz Rowing Ad	cademy B	(S. Escaldi)	06:36.52	21.6%	06:36.52		00:01:10.52	
	4	Pelham CRA A (K. S	hahida)		Did Not Finish					
1200 I		1260	1320 I	1380	1440		1500 I			
1			<u>'</u>			05:26.00	 O ∰ GMS∣	Rowing Center		
2				05:45.77	[[Pecon	nic Community	Rowing Associa	ation
3				05:51.08			Rye H	ligh School Cre	ew	
4		06:21.67					Westfi	ield High Scho	ol	
5	06:31	.34 🚻					Pelhai	m Community	Rowing Associa	ation B
6		₩ 06:36.52					Amad	eusz Rowing A	Academy B	



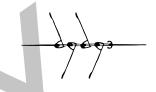
Race 33a: 03:00 PM Womens JV 4+ Flight 1



Place	Lane	Organization	Net Time	%	Raw	Handicap	Split	Pts
1st	6	Nutley B (M. Mackle)	06:14.14		06:14.14			
2nd	5	Great River	06:30.24	4.3%	06:30.24		00:00:16.10	
3rd	3	Sagamore RA	06:30.64	4.4%	06:30.64		00:00:16.50	
4th	4	RNY - Queens (G. Francis)	06:32.32	4.9%	06:32.32		00:00:18.18	
5th	1	Manhasset High School B (C. O'Connor)	06:59.35	12.1%	06:59.35		00:00:45.21	
6th	2	Horace Mann (S. Derecktor)	07:05.33	13.7%	07:05.33		00:00:51.19	
130	า	1340 1380 142	20	1460	15	500		
	J	1340 1360 142		1400	l .]		
1				06:1	4.14	Nutley Higl	n School Crew	v B
2		06:30.24	- Lp Lp			Great Rive	r Rowing	
3		06:30.64	-tptp			Sagamore	Rowing Assoc	ciation
4		06:32.32	I I			Row New `	York - Queens	5
5 ()6:59.	35				Manhasset	High School	В
6	-11	07:05.33				Horace Ma	nn School	



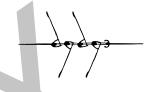
Race 33b: 03:06 PM Womens JV 4+ Flight 2



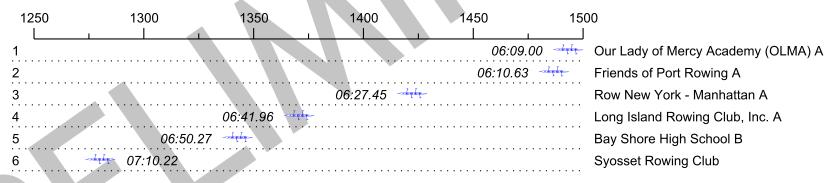
Place	Lane	Organization	Net Time	%	Raw	Handicap	Split	Pts
1st	6	RFH Rowing (C. Boughrum)	06:10.00		06:10.00			
2nd	5	Port Rowing B	06:23.29	3.6%	06:23.29		00:00:13.29	
3rd	1	Long Island RC B	06:28.26	4.9%	06:28.26		00:00:18.26	
4th	7	Cold Spring Harbor B	06:37.31	7.4%	06:37.31		00:00:27.31	
5th	3	Our Lady of Mercy B (H. Karen)	06:38.33	7.7%	06:38.33		00:00:28.33	
6th	2	Nutley A (L. O'Keefe)	06:52.11	11.4%	06:52.11		00:00:42.11	
7th	4	Huntington	08:28.29	37.4%	08:28.29		00:02:18.29	
1050 L	ı	1140 1230 1320 1410	150	00				
1			06:10.00	RFH Rowin	g			
2		06:23.2	9 - 1,1,1	Friends of F	Port Rowing B			
3		06:28.26	:/-	Long Island	Rowing Club, I	nc. B		
4		06:37.31		Cold Spring	Harbor HS/Col	d Spring Harbor F	Rowing Association	n, Inc. B
5		06:38.33		Our Lady o	f Mercy Academ	y (OLMA) B		
6		06:52.11		Nutley High	School Crew A			
7	-tel-	08:28.29		Huntington	High School			



Race 33c: 03:12 PM Womens JV 4+ Flight 3

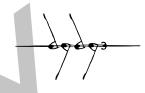


Place	Lane	Organization	Net Time	%	Raw	Handicap	Split	Pts
1st	5	Our Lady of Mercy A (B. O'Sullivan)	06:09.00		06:09.00			
2nd	4	Port Rowing A	06:10.63	0.4%	06:10.63		00:00:01.63	
3rd	6	RNY - Manhattan A (A. Arroyo)	06:27.45	5.0%	06:27.45		00:00:18.45	
4th	1	Long Island RC A	06:41.96	8.9%	06:41.96		00:00:32.96	
5th	3	Bay Shore B (N. Montoya)	06:50.27	11.2%	06:50.27		00:00:41.27	
6th	2	Syosset Rowing Club (K. Prestegaard)	07:10.22	16.6%	07:10.22		00:01:01.22	
	7	Cold Spring Harbor B	Did Not Finish					





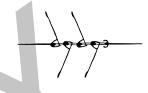
Race 33d: 03:18 PM Womens JV 4+ Flight 4



Place	Lane		Organia	zation		Net Time	%	Raw	Handicap	Split	Pts
1st	1	Cold Spring	Harbor A (M.	Hubner)		06:15.94		06:15.94			
2nd	4	RNY - Manha	attan B (R. Ze	emser)		06:23.88	2.1%	06:23.88		00:00:07.94	
3rd	2	Manhasset H	ligh School A	(A. Crewe)		06:28.52	3.3%	06:28.52		00:00:12.58	
4th	5	Bay Shore A	(H. Schnorr)			06:34.71	5.0%	06:34.71		00:00:18.77	
5th	6	Mountain La	kes			06:39.80	6.3%	06:39.80		00:00:23.86	
6th	3	St. John the	Baptist			07:13.17	15.2%	07:13.17		00:00:57.23	
1250 I		1300 I	1350 I	1400	1450	150	00				
1					0	6:15.94	Cold Spring	Harbor HS/Col	d Spring Harbor F	Rowing Association	n, Inc. A
2					06:23.88	T.	Row New Y	ork - Manhattar	в		
3				06:28	3.52 - Li		Manhasset	High School A			
4				06:34.71			Bay Shore I	High School A			
5			0	6:39.80 - ^{LL}			Mountain La	akes Rowing Cl	ub		
6	07:13.	17 - 171-					St. John the	Baptist DHS C	rew		



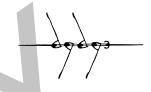
Race 34a: 03:24 PM Mens JV 4+ Flight 1



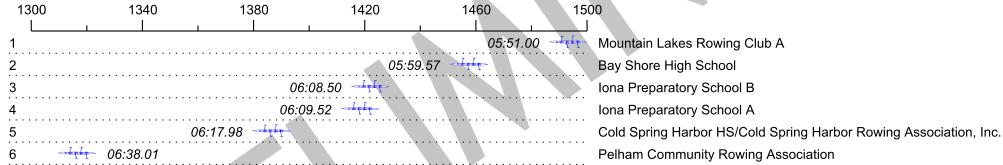
Place	Lane	Organization		Net Time	%	Raw	Handicap	Split	Pts
1st	4	RFH Rowing (E. Osmulski)		05:37.00		05:37.00			
2nd	1	Sagamore RA A		05:43.93	2.1%	05:43.93		00:00:06.93	
3rd	6	St. Anthony's		05:49.68	3.8%	05:49.68		00:00:12.68	
4th	2	Manhasset High School		06:29.21	15.5%	06:29.21		00:00:52.21	
5th	5	McGann Mercy		06:51.90	22.2%	06:51.90		00:01:14.90	
	3	RNY - Manhattan (S. Consuegra)		Scratch					
1200 I)	1260 1320	1380	1	440 	150	00		
1					05:3	37.00	RFH Rowing		
2				05:4	43.93		Sagamore R	owing Associa	ition A
3				05:49.68	I,I,		St. Anthony's	High School	Crew
4	06:29.21						Manhasset H	ligh School	
5	06:51.90						McGann Mer	cy High Schoo	ol



Race 34b: 03:30 PM Mens JV 4+ Flight 2

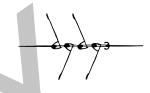


Place	Lane	Organization	Net Time	%	Raw	Handicap	Split	Pts
1st	3	Mountain Lakes A	05:51.00		05:51.00			
2nd	5	Bay Shore (E. Meyn)	05:59.57	2.4%	05:59.57		00:00:08.57	
3rd	4	Iona Prep B (Z. Falch)	06:08.50	5.0%	06:08.50		00:00:17.50	
4th	2	Iona Prep A (W. Lemoine)	06:09.52	5.3%	06:09.52		00:00:18.52	
5th	1	Cold Spring Harbor (J. Hubner)	06:17.98	7.7%	06:17.98		00:00:26.98	
6th	6	Pelham CRA (A. Sirota)	06:38.01	13.4%	06:38.01		00:00:47.01	
1300	ı	1340 1380 1420 1460						
1			05:51.00	Mountain	Lakes Rowing 0	Club A		






Race 34c: 03:36 PM Mens JV 4+ Flight 3



Place	Lane	Or	ganization		Net Time	%	Raw	Handicap	Split	Pts
1st	3	Nutley (J. Maslag)			05:50.00		05:50.00			
2nd	4	Great River			05:50.73	0.2%	05:50.73		00:00:00.73	
3rd	6	St. John the Baptist A	4		05:58.89	2.5%	05:58.89		00:00:08.89	
4th	2	Knox Falcons			06:55.72	18.8%	06:55.72		00:01:05.72	
5th	1	Syosset Rowing Club	(M. Koestner)		07:33.87	29.7%	07:33.87		00:01:43.87	
	5	Riverhead			Did Not					
					Finish					
1100		1180	1260	1340	1.	420	150	00		
1						05:	50.00	Nutley High S	School Crew	
2						05:	50.73	Great River F	Rowing	
3					05	:58.89	ŢĮ,	St. John the I	Baptist DHS C	rew A
4		06:55	.72 ····					The Knox Sc	hool	
5		07:33.87						Syosset Row	ring Club	



Race 34d: 03:42 PM Mens JV 4+ Flight 4



Place I	_ane	Organization		Net Time	%	Raw	Handicap	Split	Pts
1st	4	Port Rowing		05:49.00		05:49.00			
2nd	1	Horace Mann (S. Harris)		06:14.91	7.4%	06:14.91		00:00:25.91	
3rd	3	Sagamore RA B		06:32.74	12.5%	06:32.74		00:00:43.74	
4th	2	Long Island RC		06:56.00	19.2%	06:56.00		00:01:07.00	
5th	6	St. John the Baptist B		07:37.03	31.0%	07:37.03		00:01:48.03	
	5	Mountain Lakes B		Did Not Finish					
1100 I		1180 1260	1340	1	420	150	00		
1					05.	:49.00	Friends of Po	ort Rowing	
2			06:14	.91			Horace Manr	n School	
3		06:32.74	<u> </u>				Sagamore R	owing Associa	ition B
4		06:56.00					Long Island I	Rowing Club, I	nc.
5	· · · ·	07:37.03					St. John the	Baptist DHS C	rew B



Race 35a: 03:48 PM Womens Varsity 2-Flight



Place	Lane	(Organization		Net Time	%	Raw	Handicap	Split	Pts
1st	4	Mountain Lakes			06:33.00		06:33.00			
2nd	6	RNY - Queens (K.	Rendon)		06:58.35	6.5%	06:58.35		00:00:25.35	
3rd	5	Riverhead			08:18.55	26.9%	08:18.55		00:01:45.55	
	3	St. John the Baptist			Did Not Finish					
115 L	50	1220 .	1290 .	1360		1430 		1500 		
1							06:33.00	Mountain	Lakes Rowing	g Club
2				06:	58.35			Row New	York - Queer	าร
3	-							Riverhead	l High School	



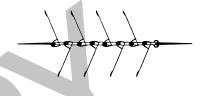
Race 36a: 03:54 PM Mens Varsity 2-Flight



Place I	Lane	Org	anization		Net Time	%	Raw	Handicap	Split	Pts
1st	5	Rye HS (L. Wilson)			05:12.00		05:12.00			
2nd	4	St. John the Baptist			07:26.65	43.2%	07:26.65		00:02:14.65	
1000 I		1100	1200 I	1300	1	1400	15	500		
1							05:12.00	Rye High S	chool Crew	
2		07:26.65						St. John the	e Baptist DHS	Crew



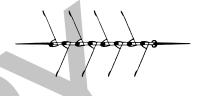
Race 37a: 04:12 PM Womens Ltwt 8+ Flight



Place	Lane	Org	anization		Net Time	%	Raw	Handicap	Split	Pts
1st	3	Manhasset High School	ol (I. Caton)		05:09.70		05:09.70			
2nd	4	Mountain Lakes			05:23.70	4.5%	05:23.70		00:00:14.00	
3rd	5	Nutley (M. Mackle)			05:24.72	4.8%	05:24.72		00:00:15.02	
1400 L)	1420	1440 	1460 . l		1480	1	500 J		
1					05:09.	70		Manhasse	t High Schoo	ol
2	05	:23.70	·					Mountain l	_akes Rowin	g Club
3 0	5:24.7	72						Nutley Hig	h School Cre	ew.



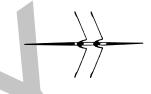
Race 38a: 04:18 PM Mens Ltwt 8+ Flight



Place	Lane	Orga	anization		Net Time	%	Raw	Handicap	Split	Pts
1st	4	Mountain Lakes (C. Bra	ady)		05:16.00		05:16.00			
2nd	2	Rye HS (V. Gomez)			05:17.59	0.5%	05:17.59		00:00:01.59	
3rd	3	Manhasset High Schoo	ΙA		05:27.53	3.6%	05:27.53		00:00:11.53	
4th	5	Manhasset High Schoo	ΙB		05:38.00	7.0%	05:38.00		00:00:22.00	
1350 L)	1380	1410 	1440		1470	1	500 J		
1						05:16.00	- Left be	Mountain	Lakes Rowing	g Club
2					05:1	7.59		Rye High	School Crew	
3			05:27	7.53	-			Manhasse	et High Schoo	ΙA
4		05:38.00	□					. Manhasse	et High Schoo	ΙB



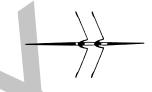
Race 39a: 04:24 PM Womens JV 2x Flight 1



Place I	Lane	Or	ganization		Net Time	%	Raw	Handicap	Split	Pts
1st	4	Long Island RC (A. v	vall)		06:18.00		06:18.00			
2nd	2	Pelham CRA (B. TEI	RKUILE)		06:43.73	6.8%	06:43.73		00:00:25.73	
3rd	6	Peconic (C. Keating)			06:51.44	8.8%	06:51.44		00:00:33.44	
4th	7	Oyster Bay			07:27.48	18.4%	07:27.48		00:01:09.48	
	3	Friends Academy (E	. Karageorgiou)		Scratch					
	5	Rye HS A (S. Ryan)			Did Not					
					Finish					
1250 		1300	1350 	1400	1450		1500 			
1						06:18.0	D H Long	Island Rowing	Club, Inc.	
2			06:4	43.73 { { 			Pelh	am Community	Rowing Asso	ciation
3			06:51.44				Pecc	nic Community	Rowing Asso	ciation
4	-{{	07:27.48						er Bay High So	chool	



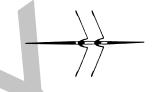
Race 39b: 04:30 PM Womens JV 2x Flight 2



Place	Lane	Or	ganization		Net Time	%	Raw	Handicap	Split	Pts
1st	4	Amadeusz Rowing Ad	cademy (A. Lo	Castro)	05:56.59		05:56.59			
2nd	2	Rye HS B (F. Johnso	n)		06:33.43	10.3%	06:33.43		00:00:36.84	
3rd	5	GMS Rowing (G. Kille	en)		06:34.77	10.7%	06:34.77		00:00:38.18	
4th	6	Westfield (P. Burke)			07:28.43	25.8%	07:28.43		00:01:31.84	
	3	Sagamore RA			Scratch					
11	50 I	1220 .	1290 .	1360		1430 		1500 		
1							05:56.59		z Rowing Aca	ademy
2				06:33.43 #				Rye High	School Crew	В
3			(06:34.77				GMS Rov	wing Center	
4		₩ 07:28.43						Westfield	High School	



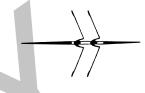
Race 40a: 04:36 PM Mens JV 2x Flight 1



Place	Lane	Organization	Net Time	%	Raw	Handicap	Split	Pts
1st	1	East End (m. hubbard)	06:20.00		06:20.00			
2nd	2	Long Island RC (O. Yaari)	06:28.13	2.1%	06:28.13		00:00:08.13	
3rd	3	Amadeusz Rowing Academy B (J. Fallon)	06:38.35	4.8%	06:38.35		00:00:18.35	
4th	4	St. Joseph HS NJ A	06:43.60	6.2%	06:43.60		00:00:23.60	
5th	6	Amadeusz Rowing Academy A (C. Taylor)	06:51.17	8.2%	06:51.17		00:00:31.17	
6th	5	Westfield (T. McAuliffe)	06:54.63	9.1%	06:54.63		00:00:34.63	
	7	St. Joseph HS NJ B	Did Not Finish					
1350 I		1380 1410 1440	1470	19	500 I			
1			06:20	0.00	- East End R	Rowing Institute	, LTD.	
2		06:28.13 -			Long Island	d Rowing Club,	Inc.	
3		06:38.35			Amadeusz	Rowing Acade	my B	
4		06:43.60			St. Joseph	High School C	rew / Falcon Ro	wing A
5	06	:51.17 -{{			Amadeusz	Rowing Acade	my A	
6		06:54.63			Westfield H	ligh School		




Race 40b: 04:42 PM Mens JV 2x Flight 2



Place I	_ane		Organization		Net Time	%	Raw	Handicap	Split	Pts
1st	3	Rye HS A (M. Bata	al)		06:22.00		06:22.00			
2nd	6	Rye HS B (J. Turk	<u>.</u>)		06:46.67	6.5%	06:46.67		00:00:24.67	
3rd	2	ACRA			06:49.49	7.2%	06:49.49		00:00:27.49	
	1	Port Rowing			Did Not Finish					
	4	Syosset Rowing Cl	lub (r. fagan)		Did Not Finish					
	5	Sagamore RA			Did Not Finish					
1350 L		1380	1410 	1440	1470	1	500 			
1					06:22	2.00 -	Rye High	School Crew A		
2		06:46.67	-{{ -				Rye High	School Crew B		
3		06:49.49					Advanced	d Community Ro	owing Association	on INC.




Race 41a: 04:48 PM Womens Novice 2x Flight 1



Place	Lane		Organizatio	າ	Net Time	%	Raw	Handicap	Split	Pts
1st	6	ACRA			07:05.23		07:05.23			
2nd	3	City Island (E.	Bruce)		07:14.10	2.1%	07:14.10		00:00:08.87	
3rd	5	Pelham CRA B	(K. Rubbo)		07:14.95	2.3%	07:14.95		00:00:09.72	
4th	4	Long Island RC	(A. Lerner)		07:30.84	6.0%	07:30.84		00:00:25.61	
5th	2	Oyster Bay B			10:17.27	45.2%	10:17.27		00:03:12.04	
1000 L)	1100	1200	1300	1400	1	500 			
1						07:05.23	Advanced	Community Ro	owing Association	on INC.
2					07:14.	10 **	City Island	d Rowing		
3					07:14.9	95 #	Pelham C	ommunity Rowi	ng Association	В
4					07:30.84 #		Long Islar	nd Rowing Club	, Inc.	
5	-{{-	10:17.27					Oyster Ba	y High School E	3	



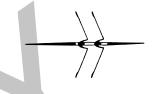
Race 41b: 04:54 PM Womens Novice 2x Flight 2



Place	Lane		Organization		Net Tim	e %	Raw	Handicap	Split	Pts
1st	4	Great River			06:59.0	1	06:59.01			
2nd	5	GMS Rowing (N	Л. Guerrari)		07:16.3	1 4.19	6 07:16.31		00:00:17.30	
3rd	2	Pelham CRA A	(M. Holmes)		07:32.8	3 8.1%	6 07:32.83		00:00:33.82	
4th	3	Port Rowing			09:18.1	7 33.2	% 09:18.17		00:02:19.16	
5th	6	Oyster Bay A			10:11.1	9 45.9°	% 10:11.19		00:03:12.18	
1000 L)	1100	1200 l	1300 	140	00	1500			
1						06:5	59.01 - Grea	t River Rowing		
2					07:16	6.31 #	GMS	Rowing Center		
3					07:32.83 #		Pelha	am Community	Rowing Associa	ation A
4		09:18.17 ++					Frien	ds of Port Rowi	ng	
5	-((10:11.19					Oysto	er Bay High Sch	nool A	



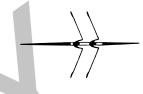
Race 42a: 05:00 PM Mens Novice 2x Flight 1



Place I	_ane		Organization		Net Time	%	Raw	Handicap	Split	Pts
1st	2	Great River			06:11.60		06:11.60			
2nd	4	ACRA			06:50.34	10.4%	06:50.34		00:00:38.74	
3rd	3	Port Rowing			07:14.27	16.9%	07:14.27		00:01:02.67	
4th	6	Friends Academ	ıy (M. Kaplan)		07:20.88	18.6%	07:20.88		00:01:09.28	
	5	Oyster Bay B			Did Not Finish					
1250 I		1300	1350 l	1400 I	1450	1:	500 I			
1					06	:11.60	Great Riv	er Rowing		
2		C	6:50.34				Advanced	d Community Ro	owing Association	on INC.
3		₩ 07:14.27					Friends o	f Port Rowing		
4 →	<u></u> € 0	7:20.88					Friends A	cademy Crew		



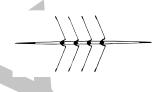
Race 42b: 05:06 PM Mens Novice 2x Flight 2



Place	Lane	Organization	Net Time	%	Raw	Handicap	Split	Pts
1st	4	Rye HS (L. Nelson)	06:27.50		06:27.50			
2nd	3	Sagamore RA	06:27.50		06:27.50			
3rd	5	Oyster Bay A	06:27.50		06:27.50			
4th	6	Pelham CRA (S. Bradlow)	06:27.50		06:27.50			
5th	7	Oyster Bay B	06:27.50		06:27.50			
		1450 1460 1470	1480	1490 	15	00		
		1	06:	27.50	T. L.	Sagamore Rowing	Association	
		2	06:	27.50 -	I I	Rye High School C	Crew	
		3	06:	27.50		Oyster Bay High S	chool A	
		4	06:	27.50 —	I I	Pelham Communit	y Rowing Ass	sociation
		5	06:	27.50 🚤	\$ \$.	Oyster Bay High S	chool B	



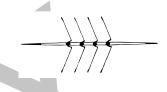
Race 43a: 05:12 PM Womens Varsity 4x Flight 1



						<u> </u>					
Place	Lane		Organiz	ation		Net Time	%	Raw	Handicap	Split	Pts
1st	7	GMS Rowing A	(E. Kemp)			05:49.00		05:49.00			
2nd	6	City Island A (R	R. White)			05:53.74	1.4%	05:53.74		00:00:04.74	
3rd	1	Long Island RC	(M. Prince	e)		06:03.38	4.1%	06:03.38		00:00:14.38	
4th	4	Great River				06:18.45	8.4%	06:18.45		00:00:29.45	
5th	2	Navesink River	Rowing A	(C. Meissner)		06:29.14	11.5%	06:29.14		00:00:40.14	
6th	3	RNY - Queens	(K. Rendor	n)		07:02.01	20.9%	07:02.01		00:01:13.01	
1200 I	0	1260	ı	1320	1380 		1440 I		1500 		
1		•					0	5:49.00	—	ring Center A	
2							05:53.7	74 1111	City Island	l Rowing A	
3						06:03.38	{{{		Long Islar	nd Rowing Clu	b, Inc.
4				06:18	8.45				Great Rive	er Rowing	
5			06.	29.14					Navesink	River Rowing	Α
6		*************************************								York - Queen	s



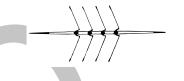
Race 43b: 05:18 PM Womens Varsity 4x Flight 2



Place	Lane		0	rganizati	on		Net Time	%	Raw	Handicap	Split	Pts
1st	2	GMS Rowing	В (A. I	Howell)			06:06.50		06:06.50			
2nd	6	ACRA					06:13.38	1.9%	06:13.38		00:00:06.88	
3rd	1	Pelham CRA	(A. Di	Salvo)			06:19.67	3.6%	06:19.67		00:00:13.17	
4th	4	Rye HS (E. I	Kinstel)				06:23.21	4.6%	06:23.21		00:00:16.71	
5th	5	City Island B	(K. Tho	omas)			06:33.31	7.3%	06:33.31		00:00:26.81	
6th	7	Navesink Riv	er Rowi	ng B (J.	Cade)		06:51.56	12.3%	06:51.56		00:00:45.06	
7th	3	Riverhead					07:29.40	22.6%	07:29.40		00:01:22.90	
1200 		1260 . l		1320 		1380 	1440	1	500 			
1							06	:06.50	GMS Row	ing Center B		
2							06:13.38	!{{}	Advanced	Community Ro	owing Association	on INC.
3							06:19.67		Pelham C	ommunity Row	ing Association	
4				2		06:2	3.21		. Rye High	School Crew		
5					06:3	33.31			City Island	d Rowing B		
6	06:51.56 *****						Navesink	River Rowing B	3			
7		***** 07:29.40							Riverhead	l High School		



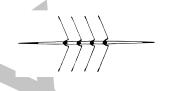
Race 44a: 05:24 PM Mens Varsity 4x Flight 1



Place	Lane	0	rganization		Net Time	%	Raw	Handicap	Split	Pts
1st	4	GMS Rowing (J. Ha	ıbjan)		05:22.00		05:22.00			
2nd	1	Navesink River Row	ring A (K. Mo	Fadden)	05:30.10	2.5%	05:30.10		00:00:08.10	
3rd	5	RFH Rowing (B. Ed	wards)		05:44.70	7.0%	05:44.70		00:00:22.70	
4th	3	Amadeusz Rowing A	Academy A (A. Friedlander)	05:45.00	7.1%	05:45.00		00:00:23.00	
5th	2	St. Joseph HS NJ			05:52.17	9.4%	05:52.17		00:00:30.17	
6th	6	Westfield (A. Grom)			06:09.93	14.9%	06:09.93		00:00:47.93	
1250 		1300	1350 	1400	1450		1500 			
1					05.	:22.00	GMS Ro	wing Center		
2					05:30.10 ******		Navesink	River Rowing	A	
3			05:4	4.70			RFH Rov	ving		
4			05:45	5.00			Amadeus	sz Rowing Acad	demy A	
5		08	5:52.17				St. Josep	oh High School	Crew / Falcon F	Rowing
6	06	·09.93 -1111					Westfield	High School		



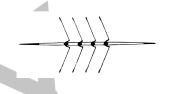
Race 44b: 05:30 PM Mens Varsity 4x Flight 2



Place	Lane	C)rganization		Net Time	%	Raw	Handicap	Split	Pts
1st	4	Amadeusz Rowing A	Academy B (T. Ru	ssell-Yeh)	05:24.53		05:24.53			
2nd	5	Rye HS (T. Clickne	r)		05:30.36	1.8%	05:30.36		00:00:05.83	
3rd	2	Great River			05:42.31	5.5%	05:42.31		00:00:17.78	
4th	1	Sagamore RA A			05:54.90	9.4%	05:54.90		00:00:30.37	
5th	3	Navesink River Row	ving B (K. Johnsto	n)	06:12.26	14.7%	06:12.26		00:00:47.73	
1250 I)	1300	1350 I	1400 I		1450	150	00		
1			•			05:2	4.53	Amadeusz R	owing Acaden	ıу B
2					05:3	0.36	=	Rye High Sch	nool Crew	
3				05:42.31	444			Great River F	Rowing	
4			05:54.90					Sagamore Ro	owing Associa	tion A
5		06:12.26 \\\\						Navesink Riv	er Rowing B	



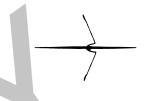
Race 44c: 05:36 PM Mens Varsity 4x Flight 3



Place	Lane	C	rganization		Net Time	%	Raw	Handicap	Split	Pts
1st	1	Long Island RC (P.	Kennedy)		05:36.18		05:36.18			
2nd	3	Noank (J. Bied)			05:58.12	6.5%	05:58.12		00:00:21.94	
3rd	4	Sagamore RA B			06:13.10	11.0%	06:13.10		00:00:36.92	
	2	Amadeusz Rowing A	Academy C		Did Not Finish					
	5	Amadeusz Rowing A	Academy D		Did Not Finish					
130 I	0	1340	1380 I	1420	1	460 I	150	0		
1						05:36	6.18 {{{}}	Long Island F	Rowing Club, I	lnc.
2			05:58.12	111				Noank Rowin	ng Club	
3		06:13.10						Sagamore R	owing Associa	ation B



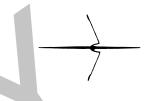
Race 45a: 05:42 PM Womens Ltwt 1x Flight



Place	Lane	Organizati	on	Net Time	%	Raw	Handicap	Split	Pts
1st	4	Amadeusz Rowing Academy	(G. Goodyear)	06:20.00		06:20.00			
2nd	5	GMS Rowing (M. Lott)		06:20.00		06:20.00			
3rd	2	Amadeusz Rowing Academy	(J. Coleman)	06:55.03	9.2%	06:55.03		00:00:35.03	
4th	6	Pelham CRA (J. Bausano)		06:56.58	9.6%	06:56.58		00:00:36.58	
5th	7	Long Island RC (O. Acuna)		07:05.14	11.9%	07:05.14		00:00:45.14	
6th	3	Noank (A. Wilson)		07:09.43	13.0%	07:09.43		00:00:49.43	
130 L	0	1340 1380 . l . l	1420 I	1460	06:20.0	1500 0 Ama	ndeusz Rowing	Academy	
.' 2					06:20.0		S Rowing Cent	-	
3		06:55.03					ndeusz Rowing		
4		06:56.58				Pelh	am Communit	y Rowing Asso	ciation
5	07	7:05.14 🕂				Long	g Island Rowin	g Club, Inc.	
6		← 07:09.43				Noa	nk Rowing Clu	b	

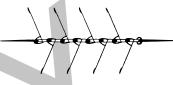


Race 46a: 05:48 PM Mens Ltwt 1x Flight



Place	Lane		Organizatio	on		Net Time	%	Raw	Handicap	Split	Pts
1st	3	East End (B. Mc	Combe)			06:34.96		06:34.96			
2nd	5	Amadeusz Rowin	g Academy	(F. Xu)		06:42.77	2.0%	06:42.77		00:00:07.81	
3rd	6	Amadeusz Rowin	g Academy	(K. Dworak)		06:44.19	2.3%	06:44.19		00:00:09.23	
4th	4	Syosset Rowing (Club (M. RAN	NERI)		07:31.72	14.4%	07:31.72		00:00:56.76	
1300	1	1340 .	138)	1420 		1460	150	00		
1							06	:34.96	East End Ro	wing Institute	, LTD.
2						06:42.	77 🕂		Amadeusz F	Rowing Acade	my
3						06:44.19			Amadeusz F	Rowing Acade	my
4	-	07:31.72							Syosset Rov	ving Club	

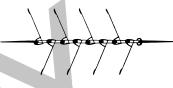




Race 11: 05:54 PM Womens Varsity 8+ (SEMIS) FINALS AT THE END OF THE DAY

Place	Lane	Orga	anization		Net Time	%	Raw	Handicap	Split	Pts
1st	4	Manhasset High Schoo	I (E. Gillis)		05:48.52		05:48.52			
2nd	5	City Island (R. White)			05:59.23	3.1%	05:59.23		00:00:10.71	
3rd	3	St. Anthony's A			06:06.28	5.1%	06:06.28		00:00:17.76	
4th	6	Port Rowing			06:12.16	6.8%	06:12.16		00:00:23.64	
5th	2	Nutley (G. Lentini)			06:34.70	13.3%	06:34.70		00:00:46.18	
6th	7	Bay Shore (K. Corsini)			06:38.59	14.4%	06:38.59		00:00:50.07	
1250 L		1300	1350 	1400 	14	150 	150	00		
1						05:48.5	2	Manhasset Hi	gh School	
2					05:59.23	L ₁		City Island Ro	wing	
3				06:06.28	-telephy-			St. Anthony's	High School C	rew A
4			06:12.1	16 - Interior				Friends of Por	t Rowing	
5		06:34.70						Nutley High S	chool Crew	
6	06.	38.59 - Little						Bay Shore Hig	gh School	





Race 12: 06:00 PM Mens Varsity 8+ (SEMIS) FINALS AT THE END OF THE DAY

Place	Lane	Orga	nization		Net Time	%	Raw	Handicap	Split	Pts
1st	3	Pelham CRA (W. Morri	ssy)		05:04.00		05:04.00			
2nd	2	Mountain Lakes A			05:18.02	4.6%	05:18.02		00:00:14.02	
3rd	5	Mountain Lakes B			05:23.41	6.4%	05:23.41		00:00:19.41	
4th	6	Bay Shore (E. Meyn)			05:24.59	6.8%	05:24.59		00:00:20.59	
5th	7	Manhasset High Schoo			05:42.09	12.5%	05:42.09		00:00:38.09	
6th	4	Nutley (J. Fett)			05:51.86	15.7%	05:51.86		00:00:47.86	
1250 L	0	1300	1350 	1400 	1450		1500 J			
1					0.	5:04.00	Pell	ham Communit	y Rowing Asso	ciation
2				05:18.02	Lebel -		Мо	untain Lakes Ro	owing Club A	
3			05:23.4	1 Little			Мо	untain Lakes Ro	owing Club B	
4			05:24.59	-tykphphp			Вау	/ Shore High So	chool	
5		05:42.09					Maı	nhasset High S	chool	
6		11/1/1 05:51.86					Nut	ley High Schoo	l Crew	